7510.0200 FIRE SAFETY

CHAPTER 7510 DEPARTMENT OF PUBLIC SAFETY FIRE MARSHAL DIVISION FIRE SAFETY

7510.0200		NATURA	L GAS PIPELINE FACILITIES AND
7510.0300	SCOPE.		TRANSPORTATION
7510.0400	RULES AND STANDARDS	7510.6100	DEFINITIONS.
	ADOPTED BY REFERENCE.	7510.6200	PURPOSE.
7510.0500	RULES FOR LIQUEFIED	7510.6300	SCOPE.
. , 10.0500	PETROLEUM GASES.		FEDERAL REGULATIONS
LIMITEO	ORM FIRE CODE AMENDMENTS		ADOPTED BY REFERENCE.
		7510.6400	TELEPHONED NOTICE OF LEAKS.
/310.1100	ARTICLE 1 OF UNIFORM FIRE	7510.6500	ADDRESSEE FOR WRITTEN
	CODE.	7310.0300	REPORTS.
7510.1200	ARTICLE 2 OF UNIFORM FIRE	7510 ((00	
	CODE.	/310.6600 -	DISTRIBUTION SYSTEM LEAK
7510.1300	ARTICLE 4 OF UNIFORM FIRE		REPORTS.
	CODE.	7510.6700	DISTRIBUTION SYSTEM ANNUAL
7510.1400	ARTICLE 9 OF UNIFORM FIRE		REPORTS.
	CODE.	7510.6800	ANNUAL REPORTING BY
7510.1500	ARTICLE 10 OF UNIFORM FIRE		TRANSMISSION AND GATHERING
7510.1500	CODE.		SYSTEMS.
7510 1400		7510.6900	FILING INSPECTION AND
7510.1600	ARTICLE II OF UNIFORM FIRE		MAINTENANCE PLANS.
	CODE.	7510 6010	INSPECTION FEE.
7510.1700	ARTICLE 12 OF UNIFORM FIRE		KE DETECTORS AND ALARMS
	CODE.		
7510.1800	ARTICLE 26 OF UNIFORM FIRE		DEFINITIONS.
	CODE.		PURPOSE AND AUTHORITY.
7510.1900	ARTICLE 49 OF UNIFORM FIRE		SMOKE DETECTOR PLACEMENT.
	CODE.		ALTERNATE LOCATIONS.
7510.2000	ARTICLE 61 OF UNIFORM FIRE	FLAM	E RESISTANCE OF TENTS AND
7510.2000	CODE.		SLEEPING BAGS
7510 2100	ARTICLE 74 OF UNIFORM FIRE	7510.8200	PURPOSE, SCOPE, AND
7510.2100			AUTHORITY.
	CODE.	7510.8300	CAMPING TENTS.
7510.2200		7510.8400	SLEEPING BAGS.
	CODE.		PUBLIC ASSEMBLY TENTS.
7510.2300	ARTICLE 79 OF UNIFORM FIRE		LES, FORMS, AND EXHIBITS
	CODE.		SMOKE DETECTORS: EXAMPLE
7510.2400	ARTICLE 82 OF UNIFORM FIRE	7310.9920	OF PROPER MOUNTING.
	CODE.	3510 0030	
7510.2500	ARTICLE 85 OF UNIFORM FIRE	7510.9930	PUBLIC ASSEMBLY TENTS:
7.01.2000	CODE.		FIGURE I, TEST SPECIMEN.
7510.3000		7510.9935	PUBLIC ASSEMBLY TENTS:
7310.3000	APPENDIXES OF THE UNIFORM		FIGURE II, SUPPORT FRAME.
		7510.9940	PUBLIC ASSEMBLY TENTS:
CMC 5 . C	FIRE CODE.		FIGURE III, HOLD-DOWN PLATE.
STORAGE	E AND HANDLING OF LIQUEFIED	7510.9945	PUBLIC ASSEMBLY TENTS:
	PETROLEUM GAS		FIGURE IV, TEST CABINET.
7510.4100	DEFINITIONS.	7510.9950	WARNING LABEL FOR CAMPING
7510.4200	PURPOSE, SCOPE, AND		TENTS.
	AUTHORITY,	7510,9955	CAMPING TENTS: VERTICAL
7510.4300	REGULATIONS AND STANDARDS		FLAME RESISTANCE TEXTILE
	ADOPTED BY REFERENCE.		APPARATUS.
7510.4400	AMENDMENTS TO NFPA	7510.9960	CAMPING TENTS: TOP VIEW OF
	STANDARDS AS ADOPTED.	7310.7700	TESTING APPARATUS WITH
SYMI	BOLS MARKING CARRIERS OF		BAFFLE.
	SSURIZED FLAMMABLE GAS	2510.0065	
	PURPOSE AND SCOPE.	7510.9965	
7510.4600			DETAILS OF TESTING
			APPARATUS.
7510.4700	WARNING SYMBOL REQUIRED.	7510.9970	CAMPING TENTS: SIDE VIEW OF
7510.4800			TESTING APPARATUS SHOWING
	SYMBOL PLACEMENT.		GAS HOSE CONNECTION.
	AGE, HANDLING, AND USE OF	7510.9975	TEXTILES, TABLE 2-2.4: SMALL
	BLE AND COMBUSTIBLE LIQUIDS		SCALE TEST, TEARING WEIGHTS.
7510.5100	DEFINITIONS.	7510.9980	TEXTILES, TABLE 4-4:
7510.5200	PURPOSE, SCOPE, AND		OPERATING CYCLE FOR
	AUTHORITY.		ACCELERATED LAUNDERING.
7510.5300	STANDARDS ADOPTED BY	7510.9985	TEXTILES, TABLE 5-1: SMALL
	REFERENCE.	7,310.3763	SCALE TEST, LENGTH OF CHAR
7510.5400	AMENDMENTS TO NFPA		OR DESTROYED MATERIAL.
. 5.10.5.00	STANDARDS AS ADOPTED.		OR DESTROTED MATERIAL.
	J J.IKDO NO NDOL TED.		

7510.0200 PURPOSE.

The purpose of parts 7510.0200 to 7510.3000 is to adopt uniform fire safety standards governing the maintenance of buildings and premises; regulate the

FIRE SAFETY 7510.1200

storage, use, and handling of dangerous and hazardous materials, substances, and processes; and regulate the maintenance of adequate egress facilities.

Statutory Authority: MS s 299F.011

7510.0300 SCOPE.

The scope of parts 7510.0200 to 7510.3000 is intended to be consistent with Minnesota Statutes, section 299F.011.

Statutory Authority: MS s 299F.011

7510.0400 RULES AND STANDARDS ADOPTED BY REFERENCE.

The Uniform Fire Code, as promulgated by the International Conference of Building Officials and the Western Fire Chiefs Association (Whittier, California, 1982) is incorporated by reference and hereby made part of Minnesota Rules pursuant to statutory authority, subject to the alterations and amendments in parts 7510.0200 to 7510.3000.

Statutory Authority: MS s 299F.011

7510.0500 RULES FOR LIQUEFIED PETROLEUM GASES.

Rules for liquefied petroleum gases shall be the existing state fire marshal rules concerning liquefied petroleum gases, parts 7510.4100 to 7510.4400 of the Department of Public Safety.

Statutory Authority: MS s 299F.19

UNIFORM FIRE CODE AMENDMENTS

7510.1100 ARTICLE 1 OF UNIFORM FIRE CODE.

Subpart 1. Sec. 1.101. Sec. 1.101 of the Uniform Fire Code is amended to read:

- Sec. 1.101. This code shall be known as the Minnesota Uniform Fire Code, may be cited as such, and will be referred to herein as "this code."
- Subp. 2. Sec. 1.102. Sec. 1.102 of the Uniform Fire Code is amended by adding a paragraph to read:
- Sec. 1.102(d) Whenever in this code reference is made to the Uniform Fire Code Standards, the provisions in the Uniform Fire Code Standards shall not apply unless specifically adopted.

Statutory Authority: MS s 299F.011

7510.1200 ARTICLE 2 OF UNIFORM FIRE CODE.

Subpart 1. Sec. 2.101. Sec. 2.101 of the Uniform Fire Code is amended to read:

- Sec. 2.101. The state fire marshal may, and the chief of any jurisdiction adopting this code shall, administer and enforce this code and all laws of the state pertaining to:
 - (a) The prevention of fires.
 - (b) The suppression or extinguishing of dangerous or hazardous fires.
- (c) The storage, use and handling of explosive, flammable, combustible, toxic, corrosive and other hazardous gaseous, solid and liquid materials.
- (d) The installation and maintenance of automatic, manual and other private fire alarm systems and fire extinguishing equipment.
 - (e) The maintenance and regulation of fire escapes.
- (f) The maintenance of fire protection and elimination of fire hazards on land and in buildings, structures, and other property, including those under construction.
- (g) The means and adequacy of each exit in the event of fire, from factories, schools, hotels, lodging houses, institutions, hospitals, class B supervised living

Copyright © 1987 by the Revisor of Statutes, State of Minnesota. All Rights Reserved.

6719

7510.1200 FIRE SAFETY

facilities, churches, halls, theaters, amphitheaters, and all other places in which people work, live, or congregate from time to time for any purpose.

- (h) The investigation of the cause, origin, and circumstances of fire.
- Subp. 2. Sec. 2.102. Sec. 2.102 of the Uniform Fire Code is deleted and replaced with the following:
- Sec. 2.102. (a) Any jurisdiction which adopts this code is authorized to make amendments, by ordinance, to Article 2 hereof to provide for a system of enforcement and administration within the jurisdiction. These amendments shall be in the form of additions only, and none of the existing provisions of Article 2 shall be changed nor shall any amendment be made which interferes with the intent of the existing provisions nor the state fire marshal's duties and powers thereunder.
- (b) Any jurisdiction which adopts this code is authorized to adopt, by ordinance, rules for the prevention and control of fires and fire hazards as may be necessary from time to time, to carry out the intent of this code, and which may be more restrictive than this code when the rules are necessary to protect life or property in the community. The governing body may adopt this code by ordinance. One certified copy of the ordinance containing the rules shall be filed with the clerk of the jurisdiction and shall be in effect immediately thereafter, and additional copies shall be kept in the office of the fire department for distribution to the public.
- (c) Wherever the term "state fire marshal" appears in Article 2, it shall also include the chief of any jurisdiction adopting this code.
- (d) Wherever the term "chief" appears in Articles 2-86 or in the Appendix of this code, it shall mean state fire marshal except that it shall also include the chief of any jurisdiction adopting this code.
- Subp. 3. Sec. 2.103. Sec. 2.103 of the Uniform Fire Code is deleted in its entirety.
- Subp. 4. Sec. 2.104. Sec. 2.104 of the Uniform Fire Code is deleted in its entirety.
- Subp. 5. Sec. 2.105 of the Uniform Fire Code is deleted in its entirety.
 - Subp. 6. Sec. 2.202. Sec. 2.202 of the Uniform Fire Code is amended to read:
- Sec. 2.202. (a) The fire department of any jurisdiction adopting this code shall investigate promptly the cause, origin and circumstances of each and every fire occurring in the municipality involving loss of life or injury to person or destruction or damage to property, and if it appears to the members of the fire department making the investigation that such fire is of suspicious origin, they shall then take immediate charge of all physical evidence relating to the cause of fire, shall notify the proper authorities designated by law to pursue the investigation of such matters, and shall cooperate with the authorities in the collection of evidence and in the prosecution of the case. The chief shall make a report in writing to the state fire marshal of all facts and findings relative to each investigation.
- (b) The police department may assist the fire department in its investigation whenever requested to do so.
 - Subp. 7. Sec. 2.205. Sec. 2.205 of the Uniform Fire Code is amended to read:
- Sec. 2.205. Any order or notice authorized or required by this code shall be given or served upon the owner, operator, occupant or other person responsible for the condition or violation either by oral notification, personal service, or by delivering the same to and leaving it with some person of suitable age and discretion upon the premises; or, if no such person is found on the premises, by affixing a copy thereof in a conspicuous place on the door to the entrance of said premises and by mailing a copy thereof to such person by mail to his last known

address. Orders or notices given orally shall be confirmed by service in writing as herein provided.

Subp. 8. Sec. 2.302. Sec. 2.302 of the Uniform Fire Code is deleted in its entirety.

Subp. 9. Sec. 2.303. Sec. 2.303 of the Uniform Fire Code is deleted and replaced with the following:

Sec. 2.303. Whenever the Uniform Fire Code, as amended by parts 7510.0200 to 7510.3000, is silent on any subject, for any reason, in any situation, the provision of protection shall be in accordance with the National Fire Codes, 1982 issued by the National Fire Protection Association (Quincy, Massachusetts, 1982) which are adopted by reference as part of this code as though set forth herein in their entireties.

Statutory Authority: MS s 299F.011

7510.1300 ARTICLE 4 OF UNIFORM FIRE CODE.

Article 4 of the Uniform Fire Code is deleted in its entirety.

Statutory Authority: MS s 299F.011

7510.1400 ARTICLE 9 OF UNIFORM FIRE CODE.

Subpart 1. Sec. 9.103; authority having jurisdiction defined. In Sec. 9.103 of the Uniform Fire Code the following definition is added:

Sec. 9.103. AUTHORITY HAVING JURISDICTION shall mean any municipal fire code official or the state fire marshal or any of their authorized representatives.

Subp. 2. Sec. 9.104; building code definition amended. In Sec. 9.104 of the Uniform Fire Code the definition of Building Code is amended to read:

Sec. 9.104. BUILDING CODE shall mean the Minnesota State Building Code.

Subp. 3. Sec. 9.108; fireman defined. In Sec. 9.108 of the Uniform Fire Code the following definition is added:

Sec. 9.108. FIREMAN, as used throughout this code, shall be construed to mean firefighters.

Subp. 4. Sec. 9.109; guest room defined. In Sec. 9.109 of the Uniform Fire Code the following definition is added:

Sec. 9.109. GUEST ROOM shall mean a room used exclusively for living or sleeping purposes excluding storage rooms, laundry rooms, furnace rooms and similar common areas.

Subp. 5. Sec. 9.115; mechanical code definition amended. In Sec. 9.115 of the Uniform Fire Code the definition of mechanical code is amended to read:

Sec. 9.115. MECHANICAL CODE shall mean the Minnesota Heating, Ventilation, Air Conditioning, and Refrigeration Code, parts 1345.0010 to 1345.3300 of the Department of Administration:

Subp. 6. Sec. 9.115; municipality defined. In Sec. 9.115 of the Uniform Fire Code the following definition is added:

Sec. 9.115. MUNICIPALITY shall mean any city, county, or town meeting the requirements of Minnesota Statutes, section 368.01, subdivision 1, or the University of Minnesota.

Subp. 7. Sec. 9.117; Group I Occupancies defined. In Sec. 9.117 of the Uniform Fire Code the definition of Group I Occupancies is amended to read:

Sec. 9.117. Group I Occupancies:

Division 1. Nurseries for the full-time care of children under the age of six (each accommodating more than four persons). Hospitals, sanitariums, nursing homes and similar buildings (each accommodating more than four persons).

7510.1400 FIRE SAFETY

Division 2. Detoxification centers, homes for children six years of age or over, supervised living facilities Class B as defined for the mentally retarded, mentally ill or the physically handicapped (each accommodating more than four persons).

Division 3. Mental hospitals, mental sanitariums, jails, prisons, reformatories and buildings where personal liberties of inmates are similarly restrained.

Exception: Group I Occupancies shall not include buildings used only for private residential purposes or for a family group.

Subp. 8. Sec. 9.117; Group R Occupancies defined. In Sec. 9.117 of the Uniform Fire Code the definition of Group R Occupancies is amended to read:

Sec. 9.117 Group R Occupancies:

Division 1. Hotels and apartment houses. Convents and monasteries (each accommodating more than ten persons), Supervised living facilities Class A-2 as defined in Sec. 9.121 for the mentally retarded, mentally ill, chemically dependent, and the physically handicapped (each accommodating more than four persons). Physically handicapped persons shall be housed at street level.

Exception: Supervised living facilities Class A-2 as defined in Sec. 9.121 having more than six but not more than 15 ambulatory or mobile disabled persons, duly licensed prior to the adoption of this code, and complying with the requirements for lodging and rooming houses as set forth in Standard 101, in the National Fire Codes, 1973, issued by the National Fire Protection Association (Boston, Massachusetts, 1973), shall be classified as Group R, Division 3 occupancies.

Division 2. Not used.

Division 3. Dwellings and lodging houses, supervised living facilities Class A-1 as defined in Sec. 9.121.

Subp. 9. Sec. 9.121; state fire marshal defined. In Sec. 9.121 of the Uniform Fire Code the following definition is added:

Sec. 9.121. STATE FIRE MARSHAL shall mean the Minnesota state fire marshal or any of his or her authorized representatives.

Subp. 10. Sec. 9.121; supervised living facility defined. In Sec. 9.121 of the Uniform Fire Code the following definition is added:

Sec. 9.121. SUPERVISED LIVING FACILITY means a facility in which there is provided supervision, lodging, meals, and, in accordance with the provisions of rules of the Department of Human Services and/or the Department of Health, counseling and developmental habilitative or rehabilitative services to five or more persons who are mentally retarded, chemically dependent, adult mentally ill or physically handicapped.

CLASS A SUPERVISED LIVING FACILITY means a supervised living facility for ambulatory and mobile persons who are capable of taking appropriate action for self-preservation under emergency conditions as determined by program licensure provisions.

CLASS A-1 supervised living facilities shall include homes providing boarding and lodging for six or fewer ambulatory or mobile disabled persons.

CLASS A-2 supervised living facilities shall include homes providing boarding and lodging for more than six ambulatory or mobile disabled persons.

CLASS B SUPERVISED LIVING FACILITY means a Supervised Living Facility for ambulatory, nonambulatory, mobile or nonmobile persons who are not mentally or physically capable of taking appropriate action for self-preservation under emergency conditions as determined by program licensure provisions.

Statutory Authority: *MS 299F.011* **History:** *L 1984 c 654 art 5 s 58*

7510.1500 ARTICLE 10 OF UNIFORM FIRE CODE.

Subpart 1. Sec. 10.207. Sec. 10.207 of the Uniform Fire Code is amended by adding paragraphs to read:

Sec. 10.207. (g) The marking of fire lanes on private and public property shall be designated and approved by the chief and the chief of police.

- (h) Parking of motor vehicles in, or otherwise obstructing, fire lanes shall be prohibited at all times.
- Subp. 2. Sec. 10.301. Sec. 10.301, paragraph (e), of the Uniform Fire Code is amended to read:
- Sec. 10.301. (e) All fire alarm systems, fire hydrant systems, fire extinguishing systems (including automatic sprinklers), wet and dry standpipes, basement inlet pipes, and other fire-protection systems and appurtenances thereto shall meet the approval of the chief as to installation and location and shall be subject to such periodic tests as required by the chief. Plans and specifications shall be submitted to the chief for review and approval prior to issuance of a building permit.
- Subp. 3. Sec. 10.307. Sec. 10.307, paragraph (a), of the Uniform Fire Code is amended to read:
- Sec. 10.307. (a) Apartments and Hotels. An approved automatic fire alarm system shall be installed in the following occupancies:
- 1. Apartment houses three or more stories in height or containing more than 15 apartments.
- 2. Hotels either three stories or more in height or containing 20 or more guest rooms.

Exception: An alarm need not be installed in buildings not over two stories in height when all individual dwelling units are separated by at least one-hour fire-resistive occupancy separations, including attics and crawl spaces, and each individual dwelling unit has direct exit to a yard or public way.

The alarm system shall include provisions for smoke detection and manual operation in interior corridors and automatic detection in storage rooms, laundry rooms, furnace rooms and similar common areas.

- Subp. 4. Sec. 10.309(g). Sec. 10.309(g) of the Uniform Fire Code is deleted in its entirety.
- Subp. 5. Sec. 10.312. Sec. 10.312, paragraph (b), of the Uniform Fire Code is amended to read:

Sec. 10.312. (b) Where Required.

1. Standpipe systems shall be provided as set forth in table no. 10.312 and shall have a constant water supply and pressure.

Exception: Dry standpipes may be installed with prior approval of the chief.

- 2. Standpipe systems shall comply with Standard 14, National Fire Codes, 1982, issued by the National Fire Protection Association (Quincy, Massachusetts, 1982).
- Subp. 6. Table No. 10.312. Table No. 10.312 of the Uniform Fire Code is amended by changing Section 2, "Occupancy" column to read:

Section 2, "Occupancy" column: Occupancies 3 stories or more but less than 150 feet in height, except Group R, Division 3. Class II standpipes are not required in Group E or Group R-1 occupancies.

Statutory Authority: MS s 299F.011

7510.1600 ARTICLE 11 OF UNIFORM FIRE CODE.

Subpart 1. Sec. 11.204. Sec. 11.204 of the Uniform Fire Code is amended to read:

Sec. 11.204. Cotton batting, either natural, artificial or manufactured, straw, dry vines, leaves, trees, or other highly flammable materials shall not be used for

7510.1600 FIRE SAFETY

decorative purposes in show windows or other parts of all occupancies unless flame retardant, provided, however, that nothing in this section shall be held to prohibit the display of salable goods permitted and offered for sale. Electric light bulbs in all occupancies shall not be decorated with paper or other combustible materials unless such materials shall first have been rendered flame retardant.

Exception: These requirements shall not apply to Group R3 Occupancies.

Subp. 2. Sec. 11.210 added. A new section is added to the Uniform Fire Code to read:

Christmas Trees

- Sec. 11.210. (a) The use or display of natural or resin bearing trees or decorations in Group I occupancies is prohibited.
- (b) The use, display, or storage of natural or resin bearing trees without open flames or electric light decorations is permitted in schools, churches, hotels, and mercantile occupancies. See section 11.203 (c).
- (c) The use or display of flame retardant artificial trees decorated with U.L. listed electric lighting systems is acceptable in all occupancies.
- (d) Natural or resin bearing trees shall not be stored on balconies or grounds of R1 Occupancies. See section 11.203(c).
- Subp. 3. Sec. 11.211 added. A new section is added to the Uniform Fire Code to read: Malls, Skyways, Tunnels, or Courts
- Sec. 11.211. No combustible goods, merchandise, vehicles, or decorations shall be displayed or stored in an enclosed mall, skyway, tunnel, or court unless prior approval is obtained from the chief.
- Subp. 4. Sec. 11.301. Sec. 11.301, paragraph (a), of the Uniform Fire Code is amended to read:
- Sec. 11.301. (a) In the event of the discovery of fire, smoke, or flammable or toxic gases on any property, the owner or occupant shall immediately report such condition to the local fire department.
- Subp. 5. Sec. 11.302. Sec. 11.302 of the Uniform Fire Code is amended by adding a paragraph to read:
- Sec. 11.302. (e) Whoever intentionally gives a false alarm of fire, or unlawfully tampers or interferes with any station or signal box of any fire alarm system or any auxiliary fire appliance, or unlawfully breaks, injures, defaces, or removes any such box or station, or unlawfully breaks, injures, destroys, or disturbs any of the wires, poles, or other supports and appliances connected with or forming a part of any fire alarm system or any auxiliary fire appliance is guilty of a misdemeanor.
- Subp. 6. Sec. 11.403. Sec. 11.403, paragraph (b), of the Uniform Fire Code is amended to read:
- Sec. 11.403. (b) Every kettle shall be equipped with a tight-fitting cover. A kettle, when in operation, shall be placed a safe distance from any combustible material or buildings. Fired tar kettles shall not be left unattended.

Exception 1: Kettles when mounted in a truck body of all metal construction and securely attached to the bed of the truck. The driver, operator, or attendant shall not leave the immediate vicinity of the vehicle while it is being filled or discharged.

Exception 2: Small patch kettles while being towed behind a vehicle for patching purposes only.

Statutory Authority: MS s 299F.011

7510.1700 ARTICLE 12 OF UNIFORM FIRE CODE.

Subpart 1. Sec. 12.101. The last sentence of Sec. 12.101 of the Uniform Fire Code is amended to read:

- Sec. 12.101. No exit or part thereof shall be altered in any way unless in conformance with the Building Code.
- Subp. 2. Sec. 12.106. Sec. 12.106, paragraph (a), of the Uniform Fire Code is amended to read:
- Sec. 12.106. (a) General. Stairways shall conform to the provisions of the Building Code.

Exception: Stairs or ladders used only to attend equipment are exempt from the requirements of this section when properly maintained.

Subp. 3. Sec. 12.109. Sec. 12.109, paragraph (a), of the Uniform Fire Code, is amended to read:

Sec. 12.109. (a) Every exit enclosure shall conform to the provisions of the Building Code.

Statutory Authority: MS s 299F.011

7510.1800 ARTICLE 26 OF UNIFORM FIRE CODE.

Subpart 1. Title. The title of Article 26 of the Uniform Fire Code is changed to "RESURFACING AND REFINISHING."

- Subp. 2. Sec. 26.101. Sec. 26.101 of the Uniform Fire Code is amended to read:
- Sec. 26.101. Bowling alleys, roller skating rinks, and other public assembly occupancies shall conform to all other applicable requirements of this code, as well as the following provisions.
- Subp. 3. Sec. 26.102. Sec. 26.102 of the Uniform Fire Code is amended to read:
- Sec. 26.102. No person shall conduct bowling pin refinishing and bowling alley or floor resurfacing and refinishing operations involving the use and application of flammable liquids or materials without a local permit.
- Subp. 4. Sec. 26.103; subtitle. The subtitle of Sec. 26.103 of the Uniform Fire Code is changed to "Resurfacing and Refinishing."
- Subp. 5. Sec. 26.104; subtitle. The subtitle of Sec. 26.104 of the Uniform Fire Code is changed to "Refinishing."

Statutory Authority: MS s 299F.011

7510.1900 ARTICLE 49 OF UNIFORM FIRE CODE.

Sec. 49.101, paragraph (c), of the Uniform Fire Code is amended to read:

Sec. 49.101. (c) A local permit shall be required for welding or cutting operations. This permit shall not be required for each welding or cutting job location. All persons shall notify the chief in advance where such work is taking place, except where such work is done in response to an emergency call that does not allow for the chief to be notified in advance of the work. The requirement to notify the chief does not apply to welding operations conducted on the premises of a commercial or industrial establishment engaged primarily in work requiring welding operations.

Statutory Authority: MS s 299F.011

7510.2000 ARTICLE 61 OF UNIFORM FIRE CODE.

Sec. 61.105 of the Uniform Fire Code is amended to read:

Sec. 61.105. The grade of fuel oil used in a burner shall be that for which the burner is approved and as stipulated by the manufacturer. The installation and use of waste oil burners shall conform to the provisions of Minnesota Statutes, section 299F.015.

7510.2100 FIRE SAFETY

7510.2100 ARTICLE 74 OF UNIFORM FIRE CODE.

Sec. 74.101 of the Uniform Fire Code is amended to read:

Sec. 74.101. This article shall apply to bulk oxygen systems and to the storage, handling and use of compressed gases as defined herein. This article shall also apply to fixed installations of nonflammable medical gases intended for sedation, wherein the patient is not rendered unconscious, such as, but not limited to, analgesia systems used for dentistry, podiatry, and such other similar uses. Liquefied petroleum gases and compressed gases used in conjunction with welding or cutting operations are exempt from these provisions. Wherever the term "oxygen" occurs in this article, the requirements shall apply to systems for nitrous oxides.

Statutory Authority: MS s 299F.011

7510.2200 ARTICLE 77 OF UNIFORM FIRE CODE.

Article 77 of the Uniform Fire Code is deleted in its entirety.

Statutory Authority: MS s 299F.011

7510.2300 ARTICLE 79 OF UNIFORM FIRE CODE.

Subpart 1. Sec. 79.101. Sec. 79.101, paragraph (a) of the Uniform Fire Code is amended to read:

Sec. 79.101. (a) General. The storage, use, dispensing and mixing of flammable and combustible liquids shall be in accordance with this article, except as otherwise provided in parts 7510.5200 to 7510.5400 of the Department of Public Safety. This article also applies specifically to all flammable and combustible liquids as defined in Section 79.102, except those that are solid at 100 degrees Fahrenheit or above. When heated, sprayed or mixed, Class II or Class III liquids may assume the characteristics of lower flash point liquids. Under such conditions the appropriate provisions of this article for the actual flash point shall apply.

Exceptions:

- 1. The transportation of flammable and combustible liquids when in conformity with the U.S. Department of Transportation regulations on file with and approved by the U.S. Department of Transportation.
- 2. Alcoholic beverages in retail sales or storage uses, provided the liquids are packaged in individual containers not exceeding four liters.
- 3. Medicines, foodstuffs and cosmetics, containing not more than 50 percent by volume of water-miscible liquids and with the remainder of the solution not being flammable, in retail sales or storage uses when packaged in individual containers not exceeding four liters.
- 4. Storage and use of fuel-oil tanks and containers connected with oil-burning equipment. Such storage and use shall comply with Article 61 and the Mechanical Code, chapter 1345, of the Department of Administration.
- 5. Liquids without flash points that can be flammable under some conditions, such as certain halogenated hydrocarbons and mixtures containing halogenated hydrocarbons.
- 6. Mists, sprays, or foams except flammable aerosols in containers as may be included under Division II.
- Subp. 2. Sec. 79.903; paragraph (f). Sec. 79.903, paragraph (f), of the Uniform Fire Code is amended to read:

Sec. 79.903. (f) Approved special dispensing systems. Approved special dispensing systems such as card operated and remote preset-types are permitted at service stations, provided there is at least one attendant on duty at all times the station is open to the public. Approved dispensing devices are permitted for self-service stations. Coin and currency operated dispensing devices are not approved dispensing devices.

- 1. The attendant or supervisor on duty shall be capable of performing the functions and assuming the responsibilities covered in Section 79.903(b).
- 2. Emergency controls shall be installed at a location acceptable to the authority having jurisdiction, but controls shall be not more than 100 feet from dispensers.
 - 3. Instructions for the operation of dispensers shall be conspicuously posted.
- 4. Remote preset-type devices are to be in the off position while not in use so that dispenser cannot be activated without the knowledge of the attendant.
- Subp. 3. Sec. 79.903; paragraph (g) added. Sec. 79.903 of the Uniform Fire Code is amended by adding a new paragraph to read:

Sec. 79.903. (g) Age requirement. Flammable and combustible liquids shall be dispensed only by persons 16 years of age or older. Prominent signs shall be posted at self-service stations prohibiting flammable liquids from being dispensed by anyone under age 16.

Statutory Authority: MS s 299F.011

7510.2400 ARTICLE 82 OF UNIFORM FIRE CODE.

Article 82, Liquefied Petroleum Gases, is deleted in its entirety.

Statutory Authority: MS s 299F.011

7510.2500 ARTICLE 85 OF UNIFORM FIRE CODE.

Sec. 85.109 of the Uniform Fire Code is amended to read:

Sec. 85.109. Electrical appliances or fixtures shall not be used unless they are of an approved type.

Statutory Authority: MS s 299F.011

7510.3000 AMENDMENTS TO THE APPENDIXES OF THE UNIFORM FIRE CODE.

Subpart 1. Adoption. Appendixes I-A,I-B,II-A,II-B,II-C,III-B, and VI-C of the Uniform Fire Code shall be deemed a part of this code and shall be enforced as such. Appendixes V-A,VI-B, and VI-D may or may not be adopted at the discretion of the local jurisdiction.

- Subp. 2. Amendment to Appendix II-B, item 3(d). Appendix II-B, item 3(d), is amended to read:
- (d) In addition to the foregoing requirement, the capacity of each new tank installed shall be restricted to not more than 3,000 gallons. When installed but before backfilling, tank and fittings shall be tested for tightness at not less than three nor more than five pounds per square inch for not less than one hour. Greater test pressures may be required by the chief when tanks are subject to submergence in excess of 30 feet.

Statutory Authority: MS s 299F.011

STORAGE AND HANDLING OF LIQUEFIED PETROLEUM GAS

7510.4100 DEFINITIONS.

- Subpart 1. Scope. As used in parts 7510.4100 to 7510.4400, including those portions adopted by reference, the following terms and phrases shall have the meanings ascribed.
- Subp. 2. Authority having jurisdiction. The "authority having jurisdiction" means the Minnesota state fire marshal or his authorized assistants. (Minnesota Department of Public Safety, Fire Marshal Division, 1246 University, St. Paul, Minnesota 55104.)
 - Subp. 3. NFPA. "NFPA" means the National Fire Protection Association.

7510.4200 PURPOSE, SCOPE, AND AUTHORITY.

Subpart 1. **Purpose.** The purpose of parts 7510.4100 to 7510.4400 is to adopt minimum safety standards for the storage and handling of liquefied petroleum gases. Parts 7510.4100 to 7510.4400 update, supersede, and repeal the rules relating to the state fire marshal, liquefied petroleum gases code SFM 201 to 329, 1966 edition, approved and filed December 9, 1965.

Subp. 2. Scope and authority. The scope of parts 7510.4100 to 7510.4400 is intended to be consistent with Minnesota Statutes 1971, section 299F.19.

Statutory Authority: MS s 299F.19

7510.4300 REGULATIONS AND STANDARDS ADOPTED BY REFERENCE.

The standard for the storage and handling of liquefied petroleum gas as incorporated in NFPA No. 58, Storage and Handling of Liquefied Petroleum Gases 1972, adopted by the NFPA at its annual meeting on May 17, 1972, is incorporated by reference and hereby made part of the Minnesota rules on flammable gases pursuant to statutory authority, subject to the alterations and amendments listed in part 7510.4400.

Statutory Authority: MS s 299F.19

7510.4400 AMENDMENTS TO NFPA STANDARDS AS ADOPTED.

Subpart 1. Submittal of plans, underground containers. A new subsection is added to section 14 (page 58-12) to read as follows:

- 142. Submittal of plans
- 1420. Where underground containers are permitted, plans of any such installation, regardless of capacity, shall be submitted for approval to the Minnesota state fire marshal before construction.
- 1421. For any installation utilizing aboveground storage containers of over 2,000 gallons water capacity, or when aggregate water capacity of all above ground containers exceeds 4,000 gallons, plans shall be submitted to the state fire marshal before construction.
- Subp. 2. Factory mutual engineering corp. Subsection 120 (page 58-10) is amended by adding, in paragraph (a): Factory Mutual Engineering Corp.
- Subp. 3. **Portable storage containers.** In section 16, the definition of "portable storage container" (page 58-16) is amended by changing "normally for 12 months or less" to "six months maximum."
- Subp. 4. Direct fired vaporizers. Table 3-2 of subsection 362 (Page 58-76) is revised by changing "Point of Transfer (see 4001)" to "Opposite End of Storage Tank from Direct Fired Vaporizer."
- Table 4-2 of subsection 422 (page 58-98) is amended by adding new item number 10, to read as follows:
- 10. Direct Fired Vaporizer Opposite End of Storage Tank from Direct Fired Vaporizer.
- Subp. 5. Transporting partially-filled containers. Subsection 640 (page 58-111) is amended by revising the last sentence to read as follows:

Such containers may be transported partially filled with LP-Gas, but not more than permitted by 6410.

Subp. 6. Notification of leakage or emergency. A requirement for notification of product leakage or emergency is hereby incorporated as part of this standard to read:

It shall be the duty of the responsible person in charge thereof to notify the Minnesota state fire marshal or his authorized assistants of any unusual loss of product or equipment, other than domestic installations, or of any emergency, including domestic installations, involving or attributed to liquefied petroleum gas.

Subp. 7. Containers: individual water capacities. Subsection 210, paragraph 2103 (page 58-20) is revised to read as follows:

Containers for general use shall not have individual water capacities greater than 90,000 gallons, and containers in service stations shall not have individual water capacities greater than 30,000 gallons, except as permitted by the Minnesota State Fire Marshal or his authorized assistants.

Subp. 8. New residential, commercial, and industrial appliances. Subsection 2510 (page 58-40) is revised to read as follows:

Except as provided in 2511 and 2520, new residential, commercial, and industrial appliances shall not be installed unless their correctness as to design, construction, and performance is certified by one of the following:

- (a) Determined by a nationally recognized testing agency adequately equipped and competent to perform such services, and shall be evidenced by the attachment of its seal or label to such gas appliance. This agency shall be one which maintains a program of national inspection of production models of gas appliances at least once each year on the manufacturer's premises. Approval by the American Gas Association Laboratories, as evidenced by the attachment of its listing symbol or Approval Seal to gas appliances and a certificate or letter certifying approval under the above mentioned requirements, or listing by Underwriters' Laboratories, Inc. or Factory Mutual Engineering Corp., shall be considered as constituting compliance with the provisions of this section.
 - (b) Approval by the state fire marshal or his authorized assistants.
- Subp. 9. Aboveground-underground service. Subsection 3126 including paragraphs (a) through (e) therein on page 58-47 is repealed, and the following new subsection 3126 is incorporated as part of this standard:

ASME container assemblies or container systems listed for underground installation, or container assemblies listed for interchangeable aboveground-underground service may be installed underground. Installation location will be judged on individual merit according to the water table level of the area. Underground containers shall never be abandoned; rather, they must be removed from the ground.

Subp. 10. Appendix C-21 repealed. Appendix C-21 on page 58-130 is repealed.

Statutory Authority: MS s 299F.19

SYMBOLS MARKING CARRIERS OF PRESSURIZED FLAMMABLE GAS

7510.4500 PURPOSE AND SCOPE.

Subpart 1. Purpose. The purpose of parts 7510.4500 to 7510.4900 is to prescribe the standard abbreviation and symbol required to be displayed on the exterior of any vehicle carrying liquefied petroleum gas fuel or natural gas in a concealed tank.

Subp. 2. Scope. The scope of parts 7510.4500 to 7510.4900 is intended to be consistent with Minnesota Statutes, section 169.762.

Statutory Authority: MS s 169.762

7510.4600 PRESSURIZED FLAMMABLE GAS.

"Pressurized flammable gas" includes liquefied petroleum gas, compressed natural gas, and liquefied natural gas.

Statutory Authority: MS s 169.762

7510.4700 WARNING SYMBOL REQUIRED.

The marking required by Minnesota Statutes, section 169.762, must be displayed on the exterior of a vehicle carrying pressurized flammable gas in a concealed area, whether the gas is the primary fuel or secondary fuel.

Statutory Authority: MS s 169.762

7510.4800 SYMBOL DESIGN.

Subpart 1. **Design.** The required warning symbol must be of a design illustrated as follows:







Compressed natural

Liquefied petroleum gas

Liquefied natural gas

- Subp. 2. Specifications. The following specifications apply to each of the warning symbols:
- A. The symbol must be diamond-shaped, 2-1/2 inches in height, and four inches in width at its highest and widest points respectively.
 - B. The letters and border must be silver in color.
 - C. The background must be black in color.
- D. The letters within the symbol must be a minimum of one inch in height.
- E. The entire symbol, including letters, background, and border, must be made of reflectorized material and not fade or wash away when exposed to weather or other adverse elements.

Statutory Authority: MS s 169.762

7510.4900 SYMBOL PLACEMENT.

A minimum of two warning symbols is required to be displayed. The warning symbols must be displayed in the places specified in item A. If the symbols cannot be clearly displayed or effectively applied to those locations they may be displayed in the places specified in item B. Display at least two symbols as follows:

- A. one warning symbol on the extreme left (driver's) side of the rearfacing portion of the rear bumper, and one warning symbol on the extreme right (passenger) side of the front-facing portion of the front bumper; or
- B. one warning symbol at least 12 inches but not more than 30 inches above the ground on the rear of the vehicle near the left (driver's) side and one warning symbol at least 12 inches but not more than 30 inches above the ground on the front of the vehicle near the right (passenger) side.

Statutory Authority: MS s 169.762

STORAGE, HANDLING, AND USE OF FLAMMABLE AND COMBUSTIBLE LIQUIDS

7510.5100 DEFINITIONS.

Subpart 1. Scope. As used in parts 7510.5100 to 7510.5400, including those portions adopted by reference, the following terms and phrases shall have the meanings as ascribed below.

- Subp. 2. Authority having jurisdiction. The "authority having jurisdiction" means the Minnesota state fire marshal or his authorized assistants. (Minnesota Department of Public Safety, Fire Marshal Division, 1246 University, St. Paul, Minnesota 55104.)
 - Subp. 3. NFPA. "NFPA" means the national fire protection association.

7510.5200 PURPOSE, SCOPE, AND AUTHORITY.

Subpart 1. Purpose. The purpose of parts 7510.5100 to 7510.5400 is to adopt minimum safety standards for the storage, handling, and use of flammable and combustible liquids. Parts 7510.5200 to 7510.5400 update, supersede, and repeal the rules relating to the state fire marshal flammable liquids code, SFM 1-125, 1967 edition approved and filed with the secretary of state September 20, 1967 and filed with the commissioner of administration September 21, 1967.

Subp. 2. Scope and authority. The scope of parts 7510.5200 to 7510.5400 is intended to be consistent with Minnesota Statutes, section 299F.19.

Statutory Authority: MS s 299F.19

7510,5300 STANDARDS ADOPTED BY REFERENCE.

The standard for storage, handling, and use of flammable and combustible liquids as incorporated in NFPA No. 30, Flammable and Combustible Liquids Code 1973, adopted by the NFPA at its annual meeting May 14-18, 1973, is incorporated by reference and hereby made part of the Minnesota rules on flammable liquids pursuant to statutory authority, subject to the alterations and amendments listed in part 7510.5400.

Statutory Authority: MS s 299F.19

7510.5400 AMENDMENTS TO NFPA STANDARDS AS ADOPTED.

Subpart 1. Notification of spill, loss, or leakage. A requirement of notification of product spill, loss, or leakage, as follows, is hereby incorporated as part of this flammable liquids standard to read:

It shall be the duty of the owner of a flammable liquid facility or other responsible person in charge thereof to notify the Minnesota state fire marshal or his authorized assistants of any individual loss of 25 gallons or more of stored flammable liquids either by accident or otherwise. Said notice shall be made by telephone (612-296-3584) or other comparable means and shall be made immediately upon discovery of the loss. The notification shall include the location and nature of the loss and other pertinent information as may be available at the time.

- Subp. 2. Approval of plans. Requirements for the approval of plans, as covered in the following paragraphs (1) through (7), are herein incorporated as part of this flammable liquids regulation, to read:
- (1) Except as otherwise provided in paragraphs (1) and (2) of this section, before any construction or new or additional installation for the storage, handling or use of flammable liquids is undertaken in bulk plants, service stations, chemical plants, refineries, and processing plants, drawings or blueprints thereof made to scale shall be submitted to the state fire marshal or his authorized assistants, with an application, all in duplicate, for approval. Within a reasonable time (ten days) after receipt of the application with drawings or blueprints, the state fire marshal or his authorized assistants will cause the same to be examined, and if he finds that they conform to the applicable requirements of these regulations, he shall signify his approval of the application either by endorsement thereon or by attachment thereto, retain one copy for his files and return to the applicant the other copy plus any additional copies submitted by the applicant. If the drawings or blueprints do not conform to the applicable requirements of these regulations, he shall notify the applicant in writing within the time aforementioned.
- (2) Drawings shall show the name of the person, firm, or corporation proposing the installation, the location thereof and the adjacent streets or highways and surface waters of the state.
- (3) In the case of bulk plants the drawing shall show, in addition to any applicable features required under paragraphs (5) and (6) of this section, the plot of ground to be utilized and its immediate surroundings on all sides; complete

layout of buildings, tanks, loading and unloading docks; type of construction of each building and the type and location of heating devices therefor, if any.

- (4) In the case of service stations, the drawings, in addition to any applicable features required under paragraphs (5) and (6) of this section, shall show the plot of ground to be utilized; the complete layout of buildings, drives, dispensing equipment, greasing or washing stalls and the type and location of any heating devices.
- (5) In the case of aboveground storage, the drawing shall show the location and capacity of each tank; dimensions of each tank the capacity of which exceeds 50,000 gallons; the class of liquids to be stored in each tank; the type of tank supports; the clearance as covered in Section 21 of the standards herein adopted; the type of venting and pressure relief relied upon and the combined capacity of all venting and pressure relief valves on each tank, as covered in Subsections 2140, 2150, and 2160 of the standard herein adopted; the tank control valves as covered in Subsection 2180 of the standard herein adopted; the location of the pumps and other facilities by which liquid is filled into and withdrawn from the tanks and diking provided, if any.
- (6) In the case of underground storage, the drawings shall show the locations of fill gauge and vent pipes and openings, the location and capacity of each tank, the class of liquid to be stored therein, along with the clearance and requirements as covered in Subsection 2110 of the standard herein adopted.
- (7) In the case of an installation for storage, handling, or use of flammable liquids within buildings or enclosures at any establishment or occupancy covered in these regulations, the drawings shall be in such detail as will show whether applicable requirements are to be met.
- Subp. 3. Variance or exemption. Subsection 1050 (page 30-7) is amended by adding the following:

Application for a variance or exemption from any part of this code shall be made in writing to the Minnesota state fire marshal and be based upon a showing of need. In no case shall the Minnesota state fire marshal grant such request for exemption or variance if he should determine that the requested use will constitute a distinct hazard to life, adjoining properties, or the surface waters of Minnesota. Applicants for variances or exemptions from the provisions of this code shall be afforded the opportunity to be heard on the request for variance or exemption and shall receive at least ten (10) days written notice of the time and place of the hearing. The fire marshal shall consider all of the evidence submitted at such hearing and upon due consideration issue written notice of his findings to all interested parties.

- Subp. 4. Retroactivity. Section 1060 (page 30-8) is revised to read as follows: 1060. Retroactivity
- 1061. Insofar as these regulations cover operational practice or use of containers, they shall apply and be enforced as to all plants, stations, establishments and facilities, wherein or whereon flammable liquids are stored, handled or used, whether existing and in service as of the effective date of these regulations or subsequently established or placed in service. Regulations covering physical installations shall apply to all plants, stations, establishments, and facilities erected or installed or first devoted to flammable liquids storage, handling, or use on or after the effective date of these rules and, to the extent specifically provided for or to the extent necessary to eliminate any distinct hazard to life or adjoining property or surface waters of Minnesota, shall apply to existing establishments and facilities devoted to storage, handling or use of flammable liquids prior to the effective date of these regulations.
- (a) Nonconformity with these regulations existing as of the effective date with respect to the locations or arrangement of buildings, tanks, platforms or docks, or to spacing or clearances between these installations or between these

installations and adjoining property lines, shall not be deemed to be distinctly hazardous and may be allowed to continue.

- (b) Nonconformity with these regulations existing as of the effective date with respect to vents or pressure relief devices on tanks, control valves on tanks or in piping systems, ventilation or sources of ignition shall be deemed distinctly hazardous and shall be corrected or eliminated; provided, however, that vents or pressure relief devices installed on tanks prior to these regulations and meeting the size requirements of the 1965 edition of the State Fire Marshal Flammable Liquids Code shall be allowed to continue.
- (c) Nonconformity with these regulations existing as of the effective date, otherwise than as covered in (a) or (b) of this section, and otherwise than with respect to operational practice and container use, shall be subject to evaluation as provided in subsection 1050 before any order for the elimination thereof is issued.

At any plant, station, or establishment existing and devoted to flammable liquid use as of the effective date of these rules in which continuance of nonconformity is allowed under the foregoing provisions, the installation of additional or replacement facilities shall be made in conformity with these rules.

- 1062. Correction or elimination of existing nonconformity in physical installations: where required correction or elimination of existing nonconformity necessitates the obtaining and installing of additional devices or structural protection or the emptying or temporary nonuse of one or more facilities, then a reasonable time, considering the amount of work to be done, the availability of materials, and the need for continued operation of the facility, shall be allowed therefor. Provided that when work involving reconstruction or modernization of storage facilities is undertaken at a location, then any required elimination or correction of non-conformity thereat shall be made in the course of such work. Provided, further, however, that where practical difficulties are encountered in accomplishing required elimination of nonconformity at any location, an extension or further extension beyond the time specified in any order therefor may be granted in writing by the state fire marshal upon written application to the state fire marshal or his authorized assistants setting forth supporting facts.
- Subp. 5. Storage of excess liquids. Section 4460 (page 30-47) paragraph (b) is revised (changing 660 gallons of Class IIIA liquids to 500 gallons) to read as follows: "Where the aggregate quantity of additional stock exceeds 60 gallons of Class IA, 120 gallons of Class IB, 180 gallons of Class IC, 240 gallons of Class II, or 500 gallons of Class IIIA liquids or any combination of Class I and Class II liquids exceeding 240 gallons, the excess shall be stored in a room or portion of the building that complies with the construction provisions for an Inside Storage Room as provided in 43. For water miscible liquids, these quantities may be doubled."
- Subp. 6. Exterior walls, fire resistance. Section 4480 (page 30-48) paragraph (a) is amended by adding the following:

The fire resistive requirements of exterior walls for new or remodeled buildings, building additions, and changes in building occupancy shall be as specified in the State Building Code, Uniform Building Code section 504(b).

Section 5220 (page 30-55) is amended by adding the following:

The fire resistive requirements of exterior walls for new or remodeled buildings, building additions, and changes in building occupancy shall be as specified in the State Building Code, Uniform Building Code section 504(b).

Subsection 8211 (page 30-85) is amended by adding the following:

The fire resistive requirements of exterior walls for new or remodeled buildings, building additions, and changes in building occupancy shall be as specified in the State Building Code, Uniform Building Code section 504(b).

Subp. 7. Exit requirements. Section 6110 (page 30-63) is amended by adding the following:

The exit requirements of the State Building Code, Uniform Building Code chapter 33 shall apply to new or remodeled buildings, building additions, and changes in building occupancy.

Subsection 8212 (page 30-86) is amended by adding the following:

The exit requirements of the State Building Code, Uniform Building Code chapter 33 shall apply to new or remodeled buildings, building additions, and changes in building occupancy.

Subp. 8. Dispensing at locations not open to public. Subsection 7633 (page 30-82) is revised to read as follows:

Dispensing of Class I Liquids at locations not open to the public does not require an attendant or supervisor. Such locations may be used by commercial, industrial, governmental or manufacturing establishments for fueling vehicles used in connection with their business. This provision shall not include private or fraternal clubs or associations.

Subp. 9. **Dwelling units and sleeping facilities.** Section 7640 (page 30-83) is amended by adding a subsection to read as follows:

No dwelling unit or sleeping facility for owner, operator, or employee shall be maintained in or on the premises of self service stations closer than 100 feet from Class I flammable liquid self service devices or 50 feet from Class II flammable liquid self service dispensing devices.

Subp. 10. Dispensing devices, self-service stations. Subsection 7642 (page 30-83) is amended to read as follows:

Approved dispensing devices are permitted for self-service stations. Coin and currency operated dispensing devices are not approved dispensing devices.

Subp. 11. **Dispensing, 16 years or older.** Section 7640 (page 30-83) is amended by adding a subsection to read as follows:

Flammable and combustible liquids shall be dispensed only by persons 16 years of age or older. Prominent signs shall be posted at self service stations prohibiting flammable liquids from being dispensed by anyone under age 16.

Statutory Authority: MS s 299F.19

NATURAL GAS PIPELINE FACILITIES AND TRANSPORTATION

7510.6100 DEFINITIONS.

Subpart 1. Scope. As used in parts 7510.6100 to 7510.6900 the following terms and phrases have the meanings given them.

Subp. 2. Secretary. "Secretary" means the commissioner of public safety.

Subp. 3. State. "State" means the state of Minnesota.

Subp. 4. State agency. "State agency" means the Department of Public Safety, State Fire Marshal Division.

Statutory Authority: MS s 299F.57

7510.6200 PURPOSE.

The purpose of parts 7510.6100 to 7510.6910 is to prescribe reporting requirements for gas leaks, safety standards for pipeline facilities and the transportation of gas, and fees to recover the state costs related to inspections, investigations, and other duties prescribed by statute. These requirements and standards are required for state certification by the Natural Gas Pipeline Safety Act of 1968 as provided in United States Code 1976 and Supplement III, title 49, section 1674 (a).

Statutory Authority: MS s 299F.57

History: 9 SR 2383

7510.6300 SCOPE.

The requirements and standards in parts 7510.6100 to 7510.6910 apply to the design, installation, inspection, testing, construction, operation, extension, replacement, and maintenance of pipeline facilities. The scope of parts 7510.6350 to 7510.6910 is intended to be consistent with Minnesota Statutes, sections 299F.56 to 299F.64.

Statutory Authority: MS s 299F.57

History: 9 SR 2383

7510.6350 FEDERAL REGULATIONS ADOPTED BY REFERENCE.

Reporting requirements for gas leaks and standards for gas and pipeline safety as provided in Code of Federal Regulations 1980, title 49, parts 191 and 192 are incorporated by reference and made part of Minnesota rules subject to the amendments in parts 7510.6400 to 7510.6910.

Statutory Authority: MS s 299F.57

History: 9 SR 2383

7510.6400 TELEPHONED NOTICE OF LEAKS.

Code of Federal Regulations, title 49, section 191.5 is amended by adding a clause to read:

- S 191.5 Telephonic notice of certain leaks.
- (c) Each notice required by paragraph (a) of this section must also be telephoned to the state fire marshal, (612) 296-7641, and must include the information required by paragraph (b) of this section.

Statutory Authority: MS s 299F.57

7510.6500 ADDRESSEE FOR WRITTEN REPORTS.

Code of Federal Regulations, title 49, section 191.7 is amended to read: S 191.7 Addressee for written reports.

Each written report required by this part must be made to the Director, Office of Pipeline Safety, Department of Transportation, Washington, D.C. 20590. One copy of each written report required by this part must be submitted to the Department of Public Safety, State Fire Marshal Division, Saint Paul,

Statutory Authority: Ms s 299F.57

Minnesota 55104.

7510.6600 DISTRIBUTION SYSTEM LEAK REPORTS.

Code of Federal Regulations, title 49, section 191.9 is amended by adding a clause to read:

- S 191.9 Distribution system: leak report.
- (c) Each operator of a distribution system serving 100,000 customers or fewer will comply with the leak reporting requirements of this paragraph by submitting one copy of each report to the Department of Public Safety, State Fire Marshal Division, Saint Paul, Minnesota 55104.

Statutory Authority: MS s 299F.57

7510.6700 DISTRIBUTION SYSTEM ANNUAL REPORTS.

Code of Federal Regulations, title 49, section 191.11 (a) is amended to read:

S 191.11 Distribution system: annual report.

(a) Except as provided in paragraph (b) of this section, each operator of a distribution system shall submit an annual report on Department of Transportation Form DOT-F-7100.1-1. This report must be submitted not later than February 15 for the preceding calendar year. One copy of the report must be submitted to the Department of Public Safety, State Fire Marshal Division, Saint Paul, Minnesota 55104, not later than February 15 for the preceding calendar year.

7510.6800 ANNUAL REPORTING BY TRANSMISSION AND GATHER-ING SYSTEMS.

Code of Federal Regulations, title 49, section 191.17 is amended to read: S 191.17 Transmission and gathering systems: annual report.

Each operator of a transmission system or a gathering system shall submit to the Department of Transportation an annual report on Department of Transportation Form DOT-F-7100.2-1 not later than February 15, for the preceding calendar year. One copy of the report must be submitted to the Department of Public Safety, State Fire Marshal Division, Saint Paul, Minnesota 55104, not later than February 15 for the preceding calendar year.

Statutory Authority: MS s 299F.57

7510.6900 FILING INSPECTION AND MAINTENANCE PLANS.

Code of Federal Regulations, title 49, section 192.17 is deleted and replaced with the following:

S 192.17 Filing of inspection and maintenance plans.

Each operator shall file with the State Fire Marshal a plan for inspection and maintenance of each pipeline facility he owns or operates. A change in an inspection and maintenance plan must be filed within 20 days after the change is made. Plans must be sent to the Department of Public Safety, State Fire Marshal Division, Saint Paul, Minnesota 55104.

Statutory Authority: MS s 299F.57

7510.6910 INSPECTION FEE.

A person who engages in the transportation of gas or who owns or operates pipeline facilities subject to Minnesota Statutes, sections 299F.56 to 299F.64 is subject to payment of a fee to recover the state's share of the cost of administering the natural gas pipeline safety activity.

- A. The department shall maintain records on the amount of time each pipeline safety inspector spends performing duties related to each public or private natural gas pipeline company in Minnesota.
- B. The department shall charge each natural gas pipeline owner or operator for the actual hours spent by pipeline safety inspectors in the conduct of duties under Minnesota Statutes, sections 299F.56 to 299F.64, plus a share of other related expenditures including supplies, materials, and overhead, prorated on the basis of the inspector hours. These charges must reflect the portion of expenses not reimbursable by the United States or a federal department or agency, under Minnesota Statutes, section 299F.64. The natural gas owner or operator must be provided an itemized statement of its charges upon request.
- C. The department shall submit invoices to operators within 30 days after the end of the calendar quarter. Owners or operators shall remit payment to the department within 30 days after the date of the department invoice.

Statutory Authority: MS s 299F.57

History: 9 SR 2383

SMOKE DETECTORS AND ALARMS

7510.7100 DEFINITIONS.

Subpart 1. Administrative authority. "Administrative authority" means the fire chief, or his authorized representative, of the fire department having jurisdiction, or the state fire marshal or his authorized representative.

- Subp. 2. Alarm signal. "Alarm signal" means an audible signal indicating a fire condition.
- Subp. 3. Smoke detector. "Smoke detector" means a device that detects visible or invisible products of combustion.

Statutory Authority: MS s 299F.362 subd 2

7510.7200 PURPOSE AND AUTHORITY.

Subpart 1. **Purpose.** The purpose of parts 7510.7100 to 7510.7400 is to specify the placement of smoke detectors in dwelling units, apartment houses, hotels, and lodging houses.

Subp. 2. Authority. Parts 7510.7100 to 7510.7400 are enacted pursuant to Minnesota Statutes, section 299F.362, subdivision 2.

Statutory Authority: MS s 299F.362 subd 2

7510.7300 SMOKE DETECTOR PLACEMENT.

Subpart 1. Installation. Care shall be exercised to insure that the installation will not interfere with the operating characteristics of the detector.

- Subp. 2. Alarm signal. When actuated, the detector shall provide an alarm signal in the dwelling unit or guest sleeping room.
- Subp. 3. **Dwelling units.** In dwelling units, smoke detectors shall be mounted on the ceiling or wall of a corridor or area giving access to rooms used for sleeping purposes.

Ceiling mounted smoke detectors shall be located as close to the center of the ceiling as possible, but not within six inches of a wall.

As an alternate, smoke detectors may be mounted on a wall within 12 inches of the ceiling, but not closer than six inches from the intersection of the wall and ceiling.

Subp. 4. Hotels and lodging houses. In hotel guest sleeping rooms, hotel suites, and lodging houses the detector shall be centrally located on the ceiling of the main room or hotel guest sleeping room. In hotel suites, where sleeping rooms are on more than one floor, the detector for the area of the sleeping rooms on the upper level shall be placed at the center of the ceiling directly above the stairway.

Statutory Authority: MS s 299F.362 subd 2

7510.7400 ALTERNATE LOCATIONS.

The administrative authority may approve alternate locations provided the proposed locations are substantially equivalent to the requirements of parts 7510.7100 to 7510.7400 and 7510.9920 so as not to alter the operating characteristics of the detector. (See part 7510.9920 for example of proper mounting for spot-type detectors.)

Statutory Authority: MS s 299F.362 subd 2

FLAME RESISTANCE OF TENTS AND SLEEPING BAGS

7510.8200 PURPOSE, SCOPE, AND AUTHORITY.

Subpart 1. **Purpose.** The purpose of parts 7510.8200 to 7510.8500 is to adopt minimum flame resistance standards and to establish certification and labeling requirements for camping tents, sleeping bags, and public assembly tents.

- Subp. 2. Scope and intent. It is the intent of parts 7510.8200 to 7510.8500 to provide tests to determine whether all component fabrics are comparatively difficult to ignite and whether it is comparatively difficult to propagate flame beyond the area exposed to the source of ignition.
- Subp. 3. Authority. Parts 7510.8200 to 7510.8500 are enacted pursuant to Minnesota Statutes, sections 325F.03 to 325F.07.

Statutory Authority: MS s 325F.05

7510.8300 CAMPING TENTS.

The standard for flame resistance of camping tents shall be the Camping Products Association International Standard C.P.A.I. - 84, 1975 edition, and is hereby incorporated by reference and made part of Minnesota Rules.

7510.8400 SLEEPING BAGS.

The standard for flame resistance of sleeping bags shall be the Camping Products Association International Standard C.P.A.I. - 75, 1976 edition, and is hereby incorporated by reference and made part of Minnesota Rules.

Statutory Authority: MS s 325F.05

7510.8500 PUBLIC ASSEMBLY TENTS.

The standard for flame resistance of public assembly tents shall be the small scale test requirements of National Fire Protection Association Standard NFPA No. 701, Flame Resistant Textiles, Films, 1975, adopted by NFPA at its annual meeting on May 15, 1975. The following sections of NFPA No. 701 apply to small scale test requirements and are hereby incorporated by reference and made part of Minnesota Rules:

Test apparatus and materials

- 2-1 Pre-conditioning oven
- 2-2 Small scale test apparatus
- 2-4 Test specimens

Flame test procedures

3-1 Small scale test

Cleaning and weathering procedures

- 4-1 General considerations
- 4-2 Application
- 4-3 Accelerated dry cleaning
- 4-4 Accelerated laundering
- 4-5 Scrubbing
- 4-6 Accelerated water leaching
- 4-7 Accelerated weathering

Flame resistance requirements

5-1 Small scale test

APPENDIX A

CPAI-75

A RATE-OF-BURN STANDARD FOR SLEEPING BAGS

1975

- 1. Scope.
- 1.1 Scope. This standard provides a test method and performance requirements for measuring the flammability, i.e. burn rate, of multi-component sleeping bags, and provides labeling requirements to facilitate the identification of products conforming to this specification.
 - 1.2 Application. This standard is applicable to all sleeping bags.
 - 2. Performance requirements.
- 2.1 Performance requirements. When subjected to the test described in section 8 the average burn rate for a sample unit shall not exceed six inches per minute. No individual specimen shall have a burn rate of more than eight inches per minute.
 - 3. Labeling.
- 3.1 Labeling. Bags shall be labeled as conforming to CPAI-75 Rate-of-Burn Standard of Sleeping Bags.
 - 4. Specimens and sampling.
- 4.1 Specimen. The specimen shall be taken from the bag as shown in figure I (part 7510.9930) and shall have a finished size of 12" x 14". In the event that it is impossible to cut an actual sample from a bag due to its construction, a 12"

- x 28" facsimile may be constructed and folded. All components shall be used in their correct positions and amounts.
- 4.2 Sample unit. A sample unit shall consist of ten specimens, five to be subjected to three cycles of washing following the procedures recommended by the manufacturer. (Samples should be dried between washings and thoroughly dry before testing).
 - 5. Conditions for testing.
- 5.1 Ambient conditions. Test shall be conducted under ambient conditions. In the case of a dispute, tests shall be conducted under conditions of 55 percent maximum relative humidity and a temperature of 70 degrees Fahrenheit \pm 2 degrees Fahrenheit, and specimens shall be in moisture equilibrium under the above conditions.
 - 5.2 Draft. Tests shall be conducted in a draft-free environment.
 - 6. Apparatus.
- 6.1 Test cabinet. A test cabinet similar to that shown in figure IV (part 7510.9945) shall be used.
- 6.2 Support frame. A support frame conforming to figure II (part 7510.9935) shall be used. It shall be constructed of 1/8" steel.
- 6.3 Hold-down plate. A hold-down plate conforming to figure III (part 7510.9940) shall be used. It shall be constructed of one-eighth inch steel.
- 6.4 Spacers and clamps. A spacer and clamping arrangement shall be used which is capable of positioning the hold-down plate with its bottom surface one inch above the top surface of the support frame, so that it holds the test specimen at a one-inch thickness on the two sides and the back.
 - 6.5 Thread, #50 white mercerized cotton thread.
- 6.6 Tape. Tape for fastening the thread to the frame. (Alternate methods of accomplishing this, such as small clips, may also be used.)
 - 6.7 Weights. Weights for attachment to the timing threads. (See Note 9.1.)
- 6.8 Burner. A Bunsen burner with a tube of three-eighths inch inside diameter shall be used. The gas adjusting valve is set to provide a flame, with the tube vertical, 1-1/2 inch in height. The air inlet to the burner is closed.
- 6.9 Gas. The gas used shall be Matheson Manufactured Gas Type B or the equivalent.
- 6.10 Stop watch. A stop watch or other timing device shall be used capable of measuring the burning time to two-tenths second.
 - 7. Sample preparation.
- 7.1 Compression. Samples shall be compressed to one-half their original loft for 24 hours prior to testing. (See Note 9.2.)
- 7.2 Relofting. Following the 24 hour compression period, specimens shall be allowed a minimum of one hour to regain their loft before tests are conducted.
 - 8. Procedure.
- 8.1 Mount the specimen horizontally on the support frame with the sewn sides and end held at a one-inch thickness by the U-shaped hold-down frame, spacers, and clamps.
- 8.2 Attach two #50 white mercerized cotton threads to one edge of the frame at points one and one-half inches and 11 and one-half inches back from the open end, i.e. with ten inches in between, and stretch across the sample, attaching small weights to the overhanging ends of the threads. Timing will begin and end as the respective threads burn through and their weights drop.
- 8.3 With the flame adjusted as in section 6.8 and the frame with mounted specimen in the test cabinet, position the burner so that the center of the burner tip is three-fourths inches below the center of the edge of the exposed end of the specimen.

- 8.4 Lower the door of the test cabinet.
- 8.5 Expose the sample to the flame for 30 seconds to force ignition. (See Note 9.3.)
- 8.6 Begin timing when the first weight drops and continue until the second weight drops or until the flaming stops.
 - 8.7 Calculate the burn rate using the following formula:

$$B = 60 X \frac{D}{T}$$

Where:

B = Burn rate in inches per minute

D = Distance the flame travels in inches, and

T = Time in seconds for the flame to travel D inches.

- 9. Notes.
- 9.1 Small clamp-type paper clips work well as weights.
- 9.2 An easy method of accomplishing this is to stack a number of specimens in a box and compress them all to half their original height under a board or plate held down by pins through the side of the box, etc.
- 9.3 The most reproducible results are produced when the fan in the hood is turned off, or down if a variable speed fan is used, during the 30-second ignition period. During this time it is desirable that the burner flame not flicker. Following the ignition period the fan should be turned back up to exhaust fumes, yet not cause a draft in the test cabinet.

CPAI - 75 Test Cabinet

Materials List

All Items 1/8" Stainless

Except as Noted

Item	Number Required	Description
1.	4 (Corner Angle, 1 x 28"
2.	4 V	Window Frame, 3 x 28"
2. 3.		Frame Spacer, 1-3/4 x 4"
4.		Window Seat, 1-1/4 x 4"
4. 5.		Window, Heat Resistant
		Glass, 3/16 x 20 x 20"
6.		Panel, 24 x 24"
7.		Top Plate, 24-1/2 x 26"
8.		Chain, 24"
9.		Window Stop Rods,
		1/4 diameter x 4"
10.		S-Hooks
11.		Bolt w/nut, 1/4-20 x 3/4"
12.		Bolt w/nut, 10-24 x 1/2"
13.		Hole, 1/4 diameter

Notes: The window glass slides up and down; its edges are taped to avoid cuts; and rubber tubing on top of seat acts as cushion.

CPAI - 84

A SPECIFICATION FOR FLAME RESISTANT MATERIALS USED

IN CAMPING TENTAGE

1975

- 1. Scope.
- 1.1 Scope. This standard provides performance requirements and test methods for evaluating the flame resistance of fabric and other pliable materials used in camping tentage. It also provides for certification of materials by suppliers and for labeling programs to caution the user against actions detrimental to flame retardant finishes, as well as to facilitate the identification of tentage as being constructed of flame resistant materials and to identify the manufacturer.
 - 2. Definitions.
- 2.1 Camping tentage: Any portable temporary shelter or structure designed to protect persons from the elements, all or a portion of the covering of which is made of fabric or other pliable materials. This includes, though not exclusively, the following: camping tents; play tents; recreational vehicle awnings; dining flies and canopies; fabric screen houses; add-a-room; and ice fishing tents.
- 2.2 Material classifications. All materials covered in this standard fall under one of the following definitions:
- 2.2.1 Flooring material: Any pliable material used for flooring in camping tentage but excluding such things as rugs or carpets placed in the tent which are not an integral part of the item.
- 2.2.2 Wall and top material: Any pliable material used in camping tentage for other than flooring including walls, roofs, tops, doors, windows, screens, awnings, flies, and canopies.
 - 2.3 Sample unit. A sample unit shall consist of the following:
- 2.3.1 Flooring material: Four individual specimens, no two specimens containing the same warp or fill yarns or filaments.
- 2.3.2 Wall and top material: Eight individual specimens, four taken from the warp and four from the fill direction of the test material. No two warp specimens shall contain the same warp years or filaments and no two fill specimens shall contain the same fill yarns or filaments.
 - 3. Performance requirements.
- 3.1 Flooring material. When subjected to the test described in section 6, no specimen from a sample unit of flooring material shall be damaged within one inch of the edge of the hole in the flattening frame.
- 3.2 Wall and top material. When subjected to the test described in section 7, no specimen from a sample unit of wall and top material shall have an afterflame time (length of time a specimen continues to flame after removal of the test flame source) of more than four seconds; the average afterflame time for all specimens in a sample unit shall not exceed two seconds. The damaged length (distance from the bottom of the specimen to a point above which all material is sound) for the sample unit and individual specimens shall not exceed the values shown in section 3.2.1. Portions or residues which break or drip from the test specimens shall not continue to flame after they reach the floor of the test cabinet.
- 3.2.1 Damaged length. The maximum permissible damaged lengths for wall and top material shall be as follows:

Untreated Weight of Materials Being Tested

Maximum Average Damaged Length for Sample Unit Maximum Damaged Length for an Individual Specimen

Ounces Per

7510.8500 FIRE SAFETY

Square Yard	Inches	Inches	
Over 10	4.5	10.0	
Over 8 but not over 10	5.5	10.0	
Over 6 but not over 8	6.5	10.0	
Over 4 but not over 6	7.5	10.0	
Over 1.5 but not over 4	8.5	10.0	
Not over 1.5	9.0	10.0	

- 4. Certification and labeling.
- 4.1 Material certification. Each lot of flame resistant material supplied to a manufacturer of camping tentage shall be accompanied by a written certification from the supplier stating that it meets the flame retardance requirements of CPAI-84 and giving the lot number and yardage therein.
- 4.2 Labeling of camping tentage. A label or labels shall be permanently affixed to each item of camping tentage containing the following information:
- 4.2.1 Certification: A statement that the materials used in the manufacture of the item meet the flame resistance requirements of CPAI-84.
- 4.2.2 Manufacturer identification: An identification of the manufacturer of the item, unless the item bears a private label, in which case, it shall identify the private labeler and shall also contain a code mark which will permit the seller of the item to identify the manufacturer thereof to the purchaser upon his request.
- 4.2.3 Code number: A number enabling the manufacturer to identify from his records the suppliers and suppliers' lot numbers of the certified materials used in the item. The manufacturer shall also maintain records identifying the parties to whom he sold camping tentage. Further, he shall maintain records identifying items manufactured from lots of certified material. Records shall be maintained for four years.
 - 4.2.4 Warning label: (See part 7510.9950.)

This warning label or its equivalent must be permanently affixed to the tent at one conspicuous location, and must contain block letters on a white background. The first paragraph of the body of the label must be placed in a conspicuous location on each carton containing the tent.

- 5. Conditioning.
- 5.1 Standard conditions for testing. Flame tests shall be performed under or upon immediate removal from Standard Atmospheric Conditions and on specimens in moisture equilibrium under Standard Atmospheric Conditions.
- 5.1.1 Standard atmospheric conditions. Standard Atmospheric Conditions for testing are 65 percent + 2 percent relative humidity at a temperature of 70 degrees Fahrenheit \pm 2 degrees Fahrenheit. (21.1 degrees Celsius \pm 1.1 degrees Celsius.)
- 5.1.2 Moisture equilibrium. Moisture equilibrium is considered to have been reached when, after free exposure of the material to air in motion controlled at Standard Atmospheric Conditions as defined above, the change in weight of successive weighings made at intervals of one hour is no greater than 0.25 percent.
- 5.1.3 Preconditioning. In the event of dispute concerning the results of tests that may be affected by the moisture content, the material shall be preconditioned by being brought to moisture equilibrium with an atmosphere having a relative humidity of not over ten percent and a temperature not over 125 degrees Fahrenheit (52 degrees Celsius). The material shall then be brought to moisture equilibrium under Standard Atmospheric Conditions as defined above and then tested.
- 5.2 Leaching. Tests in sections 6 and 7 shall be performed both before and after leaching.

- 5.2.1 Test specimen. Test specimens to be leached shall be of the following dimensions:
- 5.2.1.1 Flooring material. Each test specimen shall be a nine inch by nine inch (\pm 1/16 inch) section of the flooring material to be tested.
- 5.2.1.2 Wall and top material. Test specimens shall be rectangles of cloth two and three-fourths inches by 12 inches (\pm 1/16 inch) with the long dimensions parallel to either the warp or filling directions of the material.
 - 5.2.2 Apparatus.
- 5.2.2.1 Water container or tank of such shape and size that the specimen can be submerged therein with all surfaces of the specimen having full access to the water. For cloth specimens the container shall allow not less than one-half gallon of water for each square foot of specimen. The water shall be changed by a continuous flow or by emptying and refilling so that there shall be at least six complete changes of water in a 72-hour period.
- 5.2.2.2 Means of maintaining water at a temperature of 60 degrees Fahrenheit to 70 degrees Fahrenheit (15.5 degrees Celsius to 21.1 degrees Celsius) and a pH of 6.0 to 8.0 during the test.
- 5.2.2.3 Means for holding the specimen submerged throughout the leaching period.
- 5.2.3 Procedure. The specimens shall be immersed in water at a temperature of 60 degrees Fahrenheit to 70 degrees Fahrenheit (15.5 degrees Celsius to 21.1 degrees Celsius) and a pH of 6.0 to 8.0 for 72 hours. The specimen shall then be removed, air-dried, and brought to Standard Atmospheric Conditions prior to further testing.
- 5.3 Accelerated weathering. Tests in sections 6 and 7 shall be performed both before and after accelerated weathering.
- 5.3.1 Test specimen. Test specimens to be weathered shall be of the following dimensions:
- 5.3.1.1 Flooring material. Each test specimen shall be a nine inch by nine inch (\pm 1/16 inch) section of the flooring material to be tested.
- 5.3.1.2 Wall and top material. Test specimens shall be rectangles of cloth two and three-fourths inches by 12 inches (\pm 1/16 inch) with the long dimensions parallel to either the warp or filling directions of the material.
 - 5.3.2 Apparatus.
- 5.3.2.1 Vertical carbon arc mounted at the center of a vertical cylinder. The arc shall be designed to accommodate either two or three pairs of carbons but shall burn only one pair at a time, automatically transferring from one pair to another as the carbons are consumed. The carbons shall be Sunshine-cored and copper-coated, No. 22 for the upper pair and No. 13 for the lower pair. The arc shall be operated on 60 amperes and 50 volts across the arc for alternating current and on 50 amperes and 60 volts across the arc for direct current.
- 5.3.2.2 A rotating rack with holder in which the specimens are suspended vertically and normally to radiation from the arc with the center of the face of the specimen at a radial distance of approximately 18 inches from the arc.
- 5.3.2.3 Water-spray nozzles shall be mounted horizontally (the water-spray assembly vertically) in the test chamber inside the specimen rack and so placed that the water shall strike the specimens evenly over their entire length in the form of a fine spray in sufficient volume to cover specimens immediately on impact. The apparatus shall be so operated that the specimens are exposed to successive cycles of 102 minutes of light without spray and 18 minutes of light with spray.
- 5.3.2.4 Means for maintaining the required temperature of water in the spray.
- 5.3.2.5 Means for maintaining the required pressure of water entering the spray.

- 5.3.2.6 Means for delivering the required quantity of water per spray nozzle to the specimen.
 - 5.3.2.7 Exhaust fan to ventilate the arc effectively.
- 5.3.2.8 Black panel thermometer unit for measuring the temperature within the machine. This unit shall consist of a metal panel to the base of which is attached the sensitive portion of a bimetallic dial-type thermometer. The entire base is then coated twice with long lasting baked enamel paint.
 - 5.3.3 Procedure.
- 5.3.3.1 The rack shall rotate about the arc at a uniform speed of one revolution per minute.
- 5.3.3.2 The temperature of water in the spray shall be 80 degrees Fahrenheit ± 10 degrees Fahrenheit (26.7 degrees Celsius ± 5.6 degrees Celsius).
- 5.3.3.3 The pressure of the water entering the spray shall be one to 18 psi inclusive.
- 5.3.3.4 The quantity of water delivered to the specimen shall be .12 to .25 gallons, inclusive, per hour per spray nozzle.
- 5.3.3.5 The black panel temperature at the exposure plane of the specimen rack shall be 155 degrees Fahrenheit \pm 10 degrees Fahrenheit (68 degrees Celsius \pm 5.7 degrees Celsius) when measured in the following manner:

Before reading the temperature the machine shall be full of specimens and shall be in operation long enough for thermal equilibrium to be established. The black panel shall be mounted in the test-panel rack and readings taken at the point where water spray is not striking the panel.

- 5.3.3.6 The specimen shall be suspended on the rotating rack without tension and in such a way that the ends or corners cannot curl. The long dimension of the specimen shall be in the vertical position and shall be indicated on the reverse side of the cloth. No test portion of the specimen shall be over seven inches about or below the horizontal plane of the arc.
- 5.3.3.7 The specimen shall be exposed to normal radiation from the arc for 100 hours.
- 5.3.3.8 At the end of the exposure period, the specimen shall be removed from the machine, allowed to dry, and brought to Standard Atmospheric Conditions prior to further testing.
 - 6. Test method, flooring material.
- 6.1 Test specimen. Each test specimen shall be a nine inch by nine inch (\pm 1/16 inch) section of the flooring material to be tested.
 - 6.2 Apparatus.
- 6.2.1 Test chamber. The test chamber shall consist of an open top hollow cube made of noncombustible material with inside dimensions $12 \times 12 \times 12$ inches and a minimum of one-fourth inch wall thickness. The flat bottom of the box shall be made of the same material as the sides and shall be easily removable. The sides shall be fastened together with screws or brackets and taped to prevent air leakage into the box during use.
- 6.2.2 Supporting frame. A steel plate, nine inches by nine inches, one-fourth inch thick with an eight inch diameter hole in its center and a one inch by one inch by one-sixteenth inch thick shim affixed to the underside of each corner is required to support the material above the floor of the chamber during the course of the test.
- 6.2.3 Flattening frame. A steel plate nine inches by nine inches, one-fourth inch thick with an eight inch diameter hole in its center is required to hold the flooring material flat during the course of the test.
- 6.2.4 Punch: A punch capable of making a one-fourth inch diameter hole in the center of the specimen of flooring material to be tested.

- 6.2.5 Standard igniting source: No. 1588 methenamine timed burning tablet or an equal tablet. These tablets shall be stored in a desiccator over a desiccant for 24 hours prior to use. (Small quantities of sorbed water may cause the tablets to fracture when first ignited. If a major fracture occurs, any results from that test shall be ignored, and it shall be repeated.)
- 6.2.6 Hood: A hood capable of being closed and having its draft turned off during each test and capable of rapidly removing the products of combustion following each test. The front or sides of the hood should be transparent to permit observation of the tests in progress.
- 6.2.7 Mirror: A small mirror mounted above the test chamber at an angle to permit observation of the specimen from outside of the hood.
 - 6.3 Procedure.
- 6.3.1 Place the test chamber in the draft-protected environment (hood with draft off) with its bottom in place and the supporting frame centered in the bottom of the chamber, shimmed side down.
- 6.3.2 Punch a one-fourth inch diameter hole in the center of the specimen of flooring material to be tested.
- 6.3.3 Place the specimen on the supporting frame in the position in which it will be used, exercising care that the specimen is horizontal and flat. Place the flattening frame on the specimen and position a methenamine tablet on one of its flat sides with its edge within one-eighth inch of the edge of the hole in the center of the specimen.
- 6.3.4 Ignite the tablet by touching a lighted match or an equivalent igniting source carefully to its top.
- 6.3.5 Continue each test until the last vestige of flame or glow disappears (this is frequently accompanied by a final puff of smoke) or the flaming or smoldering has approached within one inch of the edge of the hole in the flattening frame at any point. (Any test in which the tablet is extinguished by physical action of the specimen of flooring material shall be disregarded and the test repeated.)
- 6.3.6 When all combustion has ceased, ventilate the hood and measure the shortest distance between the edge of the hole in the flattening frame and the damaged area. Record the distance measured for each specimen.
- 6.3.7 Remove the specimen from the chamber and remove any burn residue from the floor of the chamber. Before proceeding to the next text, the floor must be cooled to normal room temperature or replaced with one that is at normal room temperature.
- 6.4 Report. The number of specimens of the four tested in which the damaged area does not extend to within one inch of the edge of the hole in the flattening frame shall be reported.
 - 6.5 Notes.
- 6.5.1 The No. 1588 methenamine tablet may be procured from a local pharmacy or from Eli Lilly & Co., 740 S. Alabama, Indianapolis, Indiana 46206.
 - 7. Test method, wall, and top material.
- 7.1 Test specimen. The test specimens shall be rectangles of cloth two and three-fourths inches by 12 inches (\pm 1/16 inch) with the long dimensions parellel to either the warp or filling directions of the material.
 - 7.2 Apparatus
- 7.2.1 Cabinet: A cabinet and accessories, fabricated in accordance with the requirements specified in Figures A, B, and C, parts 7510.9955, 7510.9960, and 7510.9965, respectively. Galvanized sheet metal or other suitable metal shall be used. The entire inside back wall of the cabinet shall be painted black to facilitate the viewing of the test specimen and pilot flame.
 - 7.2.2 Burner. The burner shall be equipped with a variable orifice to adjust

7510.8500 FIRE SAFETY

the flame height, a barrel having a three-eighths inch inside diameter, and a pilot light.

- 7.2.2.1 The burner may be constructed by combining a three-eighths inch inside diameter barrel $3 \pm 1/4$ inches long from a fixed orifice burner with a base from a variable orifice burner.
- 7.2.2.2 The pilot light tube shall have a diameter of approximately one-sixteenth inch and shall be spaced one-eighth inch away from the burner edge with a pilot flame one-eighth inch long.
- 7.2.2.3 The necessary gas connections and the applicable plumbing shall be as specified in figure D (part 7510.9970) except that a solenoid valve may be used in lieu of the stopcock valve to which the burner is attached. The stopcock valve or solenoid valve, whichever is used, shall be capable of being fully opened or fully closed in one-tenth second.
- 7.2.2.4 On the side of the barrel of the burner, opposite the pilot light there shall be a metal rod of approximately one-eighth inch diameter spaced one-half inch from the barrel and extending above the burner. The rod shall have two five-sixteenths inch prongs marking the distances of three-fourths inch and one and one-half inches above the top of the burner.
- 7.2.2.5 The burner shall be fixed in a position so that the center of the barrel of the burner is directly below the center of the specimen.
- 7.2.3 A control valve system with a delivery rate designed to furnish gas to the burner under a pressure of $2-1/2 \pm 1/4$ pounds per square inch at the burner inlet (see 7.5.1). The manufacturer's recommended delivery rate for the valve system shall include the required pressure.
- 7.2.4 The gas used shall be Matheson Manufactured Gas Type B or the equivalent.
- 7.2.5 Metal hooks and weights to produce a series of total loads to determine damaged length. The metal hooks shall consist of No. 19 gauge steel wire or equivalent and shall be made from three inch lengths of the wire and bent one-half inch from one end to a 45 degree hook. One end of the hook shall be fastened around the neck of the weight to be used.
- 7.2.6 Stop watch or other device to measure the burning time to two-tenths second.
 - 7.2.7 Scale, graduated in one-tenth inch to measure the damaged length.
 - 7.3 Procedure.
- 7.3.1 The specimen in its holder shall be suspended vertically in the cabinet in such a manner that the entire length of the specimen is exposed and the lower end is three-fourths inch above the top of the gas burner. The apparatus shall be set up in a draft free area.
- 7.3.2 Prior to inserting the specimen, the pilot flame shall be adjusted to approximately one-eighth inch in height measured from its lowest point to the tip. The burner flame shall be adjusted by means of the needle valve in the base of the burner to give a flame height of one and one-half inches (\pm 1/16 inch) with the stopcock fully open and the air supply to the burner shut off and taped. The one and one-half inch flame height is obtained by adjusting the valve so that the uppermost portion (tip) of the flame is level with the tip of the metal prong (see figure B, part 7510.9960) specified for adjustment of flame height. It is an important aspect of the evaluation that the flame height be adjusted with the tip of the flame level with the tip of the metal prong. After inserting the specimen, the stopcock shall be fully opened, and the burner flame applied vertically at the middle of the lower edge of the specimen for 12 seconds (\pm .2 second) and the burner turned off. The cabinet door shall remain shut during testing.
- 7.3.3 The after-flame time for each specimen shall be recorded to the nearest two-tenths seconds. After flaming and glowing have ceased, the specimen shall be removed from the cabinet.

- 7.3.4 After each specimen is removed, the test cabinet shall be cleared of fumes and smoke prior to testing the next specimen.
- 7.3.5 After both flaming and glowing have ceased, the damaged length shall be measured. The damaged length shall be the distance from the end of the specimen, which was exposed to the flame, to the end of a tear (made lengthwise) of the specimen through the center of the damaged area as follows: The specimen shall be folded lengthwise and creased by hand along a line through the highest peak of the damaged area. The hook shall be inserted in the specimen (or a hole, one-fourth inch diameter or less, punched out for the hook) at one side of the damaged area one-fourth inch from the adjacent outside edge and one-fourth inch in from the lower end. A weight of sufficient size such that the weight and hook together shall equal the total tearing load required in 7.3.6.1 shall be attached to the specimen.
- 7.3.6 A tearing force shall be applied gently to the specimen by grasping the corner of the cloth at the opposite edge of the char from the load and raising the specimen and weight clear of the supporting surface. The end of the tear shall be marked off on the edge and the damaged length measurement made along the undamaged edge.
- 7.3.6.1 Loads for determining damaged length. The specific load applicable to the weight of the test material shall be as follows:

Untreated Weight of	lotal lear Weight
Material Being Tested	for Determining the
Ounces per Square Yard	Damaged Length - Pounds

Not exceeding 6.0	0.25
Over 6.0 and not exceeding 15.0	0.50
Over 15.0 and not exceeding 23.0	0.75
Over 23.0	1.00

- 7.3.7 The damaged length for each specimen shall be recorded to the nearest one-tenth inch.
 - 7.4 Report.
- 7.4.1 The after-flame time and damaged length of the sample unit shall be the average of the results obtained from the individual specimens tested. All values obtained from the individual specimens shall be recorded.
- 7.4.2 The after-flame time shall be reported to the nearest two-tenths second and the damaged length to the nearest one-tenth inch.
 - 7.5 Notes.
- 7.5.1 The gas and the regulator valve system, Models IL-350 and 70 with hose and fittings connected in series may be obtained from Matheson Gas Products, P.O. Box 85, East Rutherford, New Jersey 07073.
- 7.5.2 The test cabinet of the type described in this test method may be obtained from the Govmark Organization, Inc., P.O. Box 807, Bellmore, New York 11710.

NFPA NO. 701

FLAME RESISTANT TEXTILES, FILMS

1975

- 2-1 Pre-conditioning oven.
- 2-1.1 A forced draft oven shall be used to properly condition test specimens prior to testing in either the small scale test or the large scale test.
- 2-1.1.1 The interior of the oven shall be large enough to provide free air flow around each specimen contained.

7510.8500 FIRE SAFETY

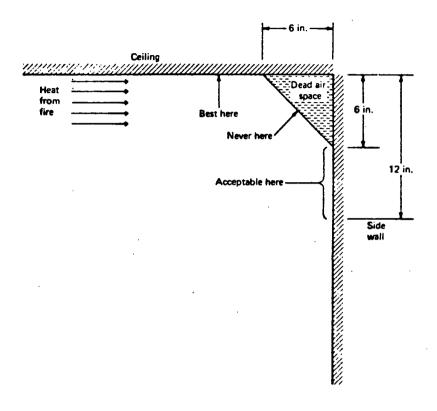
- 2-1.1.2 The oven shall have variable temperature control.
- 2-2 Small scale test apparatus.
- 2-2.1 Specimen holder.
- 2-2.1.1 A metal holder, having clamps arranged to grip the specimen along its edges only, shall be used to support the specimen. The ends of the specimen shall remain free.
 - 2-2.2 Test shield.
- 2-2.2.1 The specimen and its holder shall be supported in the vertical position within a metal shield having a depth of 12 inches, a width of 12 inches and a height of 30 inches.
- (a) The shield shall be open at the top and shall be provided with baffled vent openings along the bottom of at least two sides, totaling six square inches of free vent area.
 - (b) The shield shall also have a sliding glass door or panel.
 - 2-2.3 Gas burner.
- 2-2.3.1 A Bunsen or Tirrell gas burner, approximately six inches high and three-eighths inch tube diameter, shall be used as an ignition source.
- (a) The burner shall be supported so that its barrel will be at a 25 degree angle with vertical.
- (b) The burner shall have means for being moved into test position after the shield has been closed. (A.rod attached to the base of the burner and extending through a slot at the bottom of the shield will serve the purpose.)
- (c) The gas supply to the burner shall be natural gas or a mixture of natural and manufactured gases having a heat value of approximately 800-1000 BTU per cubic foot.
 - 2-2.4 Hook and weight.
- 2-2.4.1 A hook and weight assembly shall be used to determine the length of char or destruction of the specimen.
 - (a) The weight shall be detachable from the hook.
- (b) The combined weight of the assembly shall follow Table 2-2.4, part 7510.9975.
 - 2-4. Test specimens.
 - 2-4.1 Small scale test.
- 2-4.1.1 Five specimens of the material, two and three-fourths inches by ten inches, shall be cut with their long dimension in the direction of the warp and five in the direction of the filling.
- 2-4.1.2 Each lot of five shall be cut from at least four places in the sample separated sufficiently to give indication as to the uniformity of the flame-resistant treatment.
 - 3-1 Small scale test.
 - 3-1.1 Preconditioning of test specimens.
- 3-1.1.1 The test specimens shall be conditioned in an oven at temperatures of 140 to 145 degrees Fahrenheit, for duration of one to one and one-half hours prior to testing.
- 3-1.1.2 Materials which distort or melt at the above indicated oven exposure are to be conditioned at 60 to 80 degrees Fahrenheit and 25 to 50 percent relative humidity for not less than 24 hours.
- 3-1.1.3 Specimens shall be removed from the oven one at a time and immediately subjected to the procedures described in sections 3-1.2 and 3-1.3.
 - 3-1.2 Mounting of Test Specimens.
- 3-1.2.1 The specimen shall be placed on the specimen holder and clamped so that a strip two inches wide and ten inches long is left exposed.

- 3-1.2.2 The specimen and its holder shall be supported within the test shield so that its lower end will be three-fourths inch above the top of the gas burner.
 - 3-1.3 Conducting the flame test.
- 3-1.3.1 The gas burner shall be ignited and, with the air supply completely shut off, shall be adjusted to give a luminous flame about one and one-half inches long.
- 3-1.3.2 The burner shall be moved under the specimen so that the flame is applied vertically to the lower end of the specimen, near the middle of its width. The flame shall be applied for 12 seconds, then withdrawn.
- 3-1.3.3 The duration of flaming of the specimen shall be noted after withdrawal of the burner.
 - 3-1.4 Measurement of length of char or material destruction.
- 3-1.4.1 After all flaming and afterglow on the specimen has ceased, the length of char or material destruction shall be determined immediately. The length of char in this test is defined as the distance from the end of the specimen which was exposed to the flame to the end of a tear made lengthwise of the specimen through the center of the charred area in the following manner:
- (a) The hook (of the hook/weight assembly) is inserted in the specimen, on one side of the charred area, one-fourth inch in from the adjacent outside edge and one-fourth inch up from the bottom.
 - (b) The weight is then attached to the hook.
- (c) The specimen is then grasped on the opposite side of the charred area with the fingers, and raised gently until it supports the weight. The specimen will tear through the charred area until fabric strong enough to carry the load is reached.
- 3-1.4.2 When it is not feasible to measure char, the material destruction can normally be judged as the measurement from the bottom of the sample to a horizontal line above which all material is sound and in original condition.
 - 4-1. General considerations.
- 4-1.1 The probable durability of a treatment relative to the life of the fabric is difficult to assess but, in general, flame-retardant treatments tend to be either very tenacious or quite easily removed.
 - 4-2 Application.
- 4-2.1 These procedures shall be applied to fabrics which are expected to retain their flame-resistant qualities through dry cleaning, laundering, weathering, or other exposures to water.
- 4-2.2 Each fabic shall be subjected to only those exposure procedures which are applicable to its intended use. It shall meet the flame resistance requirements of chapter 5 after passing through the appropriate exposure cycles.
- 4-2.2.1 It is believed that such accelerated exposure tests as those described in this section provide sufficient testing to permit a reasonable appraisal of the durability of the treatment (under the conditions for which it was designed) for the useful life of the fabric.
 - 4-3 Accelerated dry cleaning.
- 4-3.1 The specimens of the treated fabric shall be agitated for approximately 15 minutes in a suitable commercial type dry cleaning apparatus.
- 4-3.1.1 A dry cleaning solution of ten to 15 parts dry cleaning soap or detergent and 1000 parts perchlorethylene shall be used. The volume of solution employed shall be in excess of that required to saturate the sample.
- 4-3.2 The specimens shall be rinsed for at least five minutes in pure perchlorethylene shall be used. The volume of solution employed shall be in excess of that required to saturate the sample.
- 4-3.3 The above procedure shall be repeated until ten complete cycles of cleaning and drying have been realized.

- 4-4 Accelerated laundering.
- 4-4.1 A sample of the treated fabric shall be washed in an automatic commercial washing machine using a solution containing 0.15 percent solution of tallow soap and 0.20 to 0.25 percent alkali.
- 4-4.2 The sample shall then be dried in a drying tumbler at 250 degrees Fahrenheit.
- 4-4.4 The above procedure shall be repeated until ten complete cycles of washing and drying have been accomplished.
- 4-4.4.1 If the material is to be subjected to a special use, more laundering may be required.
- 4-4.5 Where instructions for laundering a fabric are supplied by the manufacturer or finisher, those instructions should be followed in preference to the above procedure which simulates a typical commercial laundering practice.
 - 4-5 Scrubbing.
- 4-5.1 Certain articles of flame-resistant fabric not ordinarily washed by home or commercial laundering methods are sometimes scrubbed vigorously on one or both sides, applying laundry soap (or other detergent) and water with a stiff bristle brush. The fabric is then thoroughly rinsed with water and dried.
- 4-5.2 Where treated fabrics are likely to be cleaned in this manner during their use, test specimens shall be subjected to flame tests after repeated cycles of scrubbing as outlined.
 - 4-6 Accelerated water leaching.
- 4-6.1 A sample of the treated fabric shall be totally submerged in a vessel containing tap water at room temperature for a period of 72 hours. The vessel shall have a capacity of at least four gallons of water.
- 4-6.2 The water shall be drained from the tank and replenished at 24-hour intervals during the immersion period.
- 4-6.3 At the conclusion of the immersion period, the sample shall be removed from the test vessel and dried at room temperature.
 - 4-7 Accelerated weathering.
- 4-7.1 Either of the following alternative accelerated weathering conditioning procedures shall be used.
 - 4-7.2 Alternative procedure No. 1.
 - 4-7.2.1 Apparatus.
- (a) The apparatus shall consist of a vertical metal cylinder fitted with a vertical carbon arc at its center and having a specimen holder mounted within.
- (b) The diameter of the cylinder shall be such that the distance to the face of the specimen holder from the center of the carbon arc is 14 and three-fourths inches.
- (c) The cylinder shall be arranged to rotate about the arc at a rate of approximately three revolutions per minute.
- (d) A water spray shall be provided within the cylinder and fitted with means to regulate the amount of water discharged.
- (e) The vertical carbon arc shall be either five-tenths inches diameter solid electrode type, if operating on direct current, or a single-cored electrode, if operating on alternating current. The electrodes shall be of uniform composition.
- (f) The arc shall be surrounded by a clear globe of No. 9200 PX Pyres glass, 0.0625 inches thick, or other enclosure having equivalent absorbing and transmitting properties.
 - 4-7.2.2 Operation of the test equipment.
- (a) The specimens for test shall be mounted on the inside of the cylinder facing the arc.

- (b) The cylinder shall rotate at approximately three revolutions per minute for the duration of the test.
- (c) The water spray shall discharge about seven-tenths gallons per minute onto the specimens for about one minute during each revolution.
- (d) The arc shall operate on 13 amperes direct current or 17 amperes, 60 hertz alternating current, with voltage at the arc of 140 volts.
- (e) The electrodes shall be renewed at intervals sufficiently frequent to insure full operative conditions of the lamp.
- (f) The globe shall be cleaned when the electrodes are removed or at least once in each 36 hours of operation.
 - 4-7.2.3 Test cycle.
 - (a) Specimens shall be subjected to this exposure for 360 hours.
- (b) Specimens shall then be allowed to dry thoroughly at a temperature between 70 and 100 degrees Fahrenheit.
 - (c) After drying, the specimens shall proceed through the Flame Test.
 - 4-7.3.2 Operation of test equipment.
- (a) The specimens for test shall be mounted on the rotating rack, facing the arc.
- (b) The rack shall rotate about the arc at a uniform speed of about one revolution in two hours.
- (c) The arc shall operate on 60 amperes and 50 volts across the arc for alternating current or 50 amperes and 60 volts across the arc for direct current.
 - 4-7.3.3 Test cycle.
 - (a) Specimens shall be subjected to this exposure for 300 hours.
- (b) They shall then be allowed to dry thoroughly at a temperature between 70 and 100 degrees Fahrenheit.
 - (c) After drying, the specimens shall proceed through the flame test.
 - 5-1 Small scale test.
- 5-1.1 When subjected to the small scale test described in section 3-1 no specimen shall continue flaming for more than two seconds after the test flame is removed from contact with the specimen.
- 5-1.2 The vertical spread of flame and afterglow (smoldering combustion) on the material, as indicated by the length of char or the measurement from the bottom of the sample above which all material is sound and in original condition, shall not exceed the values shown in Table 5-1, part 7510.9985.
- 5-1.3 At no time during or after the application of the test flame shall portions or residues of textiles or films which break or drip from any test specimen continue to flame after they reach the floor of the tester.

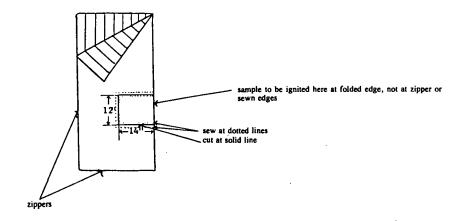
TABLES, FORMS, AND EXHIBITS 7510.9920 SMOKE DETECTORS: EXAMPLE OF PROPER MOUNTING.



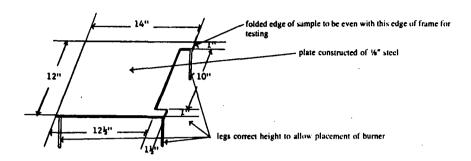
Example of proper mounting for spot-type detectors.

Statutory Authority: MS s 299F.362 subd 2

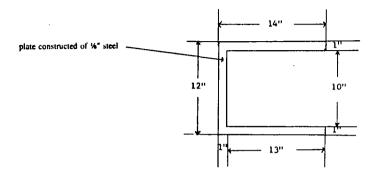
7510.9930 PUBLIC ASSEMBLY TENTS: FIGURE I, TEST SPECIMEN.



7510.9935 PUBLIC ASSEMBLY TENTS: FIGURE II, SUPPORT FRAME.

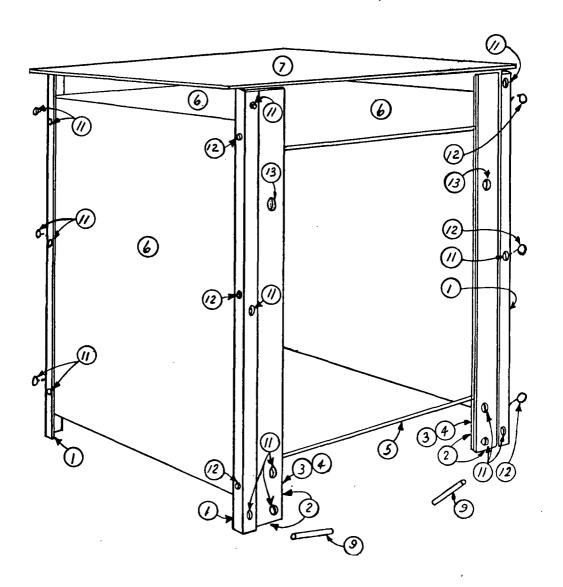


7510.9940 PUBLIC ASSEMBLY TENTS: FIGURE III, HOLD-DOWN PLATE.



7510.9945 FIRE SAFETY

7510.9945 PUBLIC ASSEMBLY TENTS: FIGURE IV, TEST CABINET.



FIRE SAFETY 7510.9950

757

7510.9950 WARNING LABEL FOR CAMPING TENTS.

WARNING

KEEP ALL FLAME AND HEAT SOURCES AWAY FROM THIS TENT FABRIC

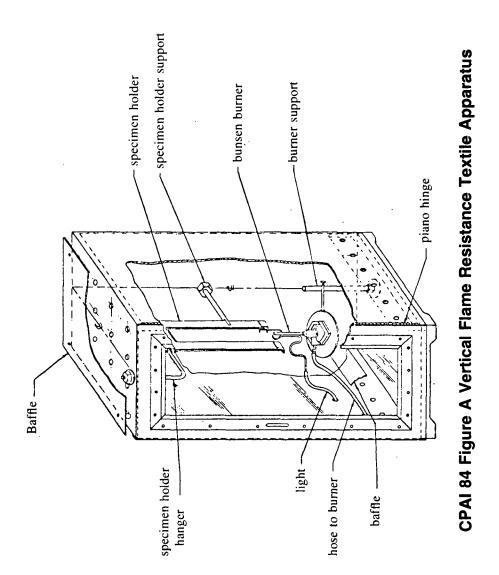
This tent is made with flame resistant fabric which meets CPAI-84 specification. It is not fire proof. The fabric will burn if left in continuous contact with any flame source.

The application of any foreign substance to the tent fabric may render the flame resistant properties ineffective.

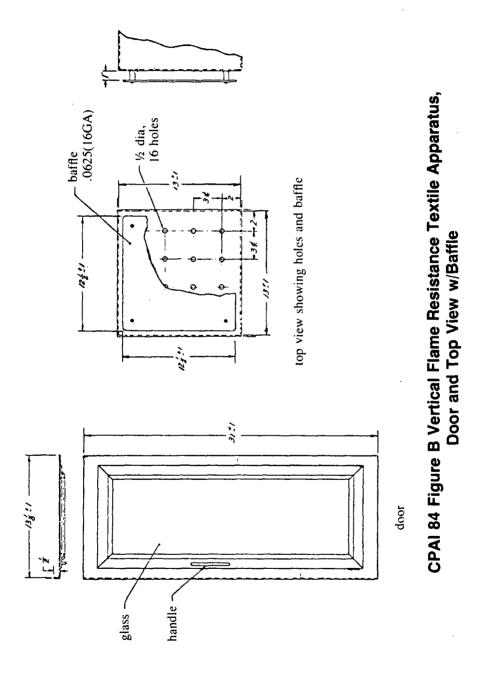
Statutory Authority: MS s 325F.05

6757

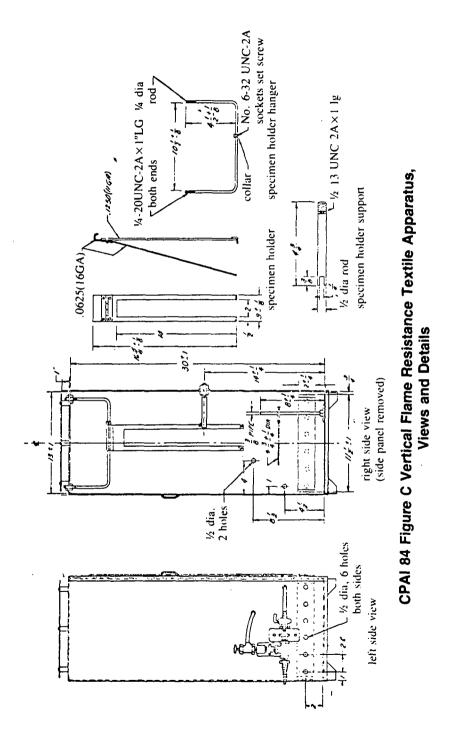
7510.9955 CAMPING TENTS: VERTICAL FLAME RESISTANCE TEXTILE APPARATUS.



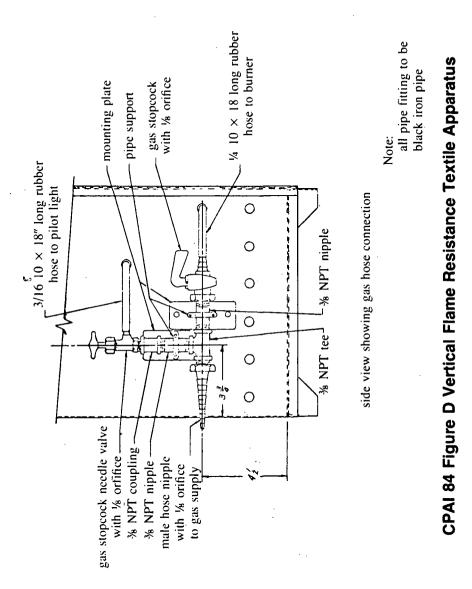
7510.9960 CAMPING TENTS: TOP VIEW OF TESTING APPARATUS WITH BAFFLE.



7510.9965 CAMPING TENTS: VIEWS AND DETAILS OF TESTING APPARATUS.



7510.9970 CAMPING TENTS: SIDE VIEW OF TESTING APPARATUS SHOWING GAS HOSE CONNECTION.



7510.9975 FIRE SAFETY

7510.9975 TEXTILES, TABLE 2-2.4: SMALL SCALE TEST, TEARING WEIGHTS.

Tearing Weights - Small Scale Test

Weight of Treated Fabric Being Tested	Total Tearing Weight for Determination of Length of Char	
Ounces per Square Yard	Pounds	
2 to 6 inclusive	0.25	
Over 6 and not exceeding 15	0.5	
Over 15 and not exceeding 23	0.75	
Over 23	1.00	
G		

Statutory Authority: MS s 325F.05

7510.9980 TEXTILES, TABLE 4-4: OPERATING CYCLE FOR ACCELERATED LAUNDERING.

Operation	Time, Minutes	Temperature - Degrees Fahrenheit	
1. Sudsing	6	130	c.
	3		
2. Sudsing	6	160 .	
3. Sudsing	6	160	
4. Bleaching	8 .	150	
5. Rinsing	2	160	
6. Rinsing	2	160	
7. Rinsing	2	160	
8. Rinsing	2	130	
9. Bluing	3	100	
10. Scouring	3	100	

This cycle is intended for white fabrics. For colored fabric, the bleaching and bluing operations are omitted and the temperature of the "Sudsing" and "Rinsing" operations is reduced 30 degrees Fahrenheit.

Statutory Authority: MS s 325F.05

7510.9985 TEXTILES, TABLE 5-1: SMALL SCALE TEST, LENGTH OF CHAR OR DESTROYED MATERIAL.

Permissible Length of Char or

Destroyed Material - Small Scale Test

Weight of Treated Fabric Being Tested	Maximum Average Length of Char or Destroyed Material for Ten Specimens	Maximum Length of Char or Destroyed Material for Any Specimens
Ounces per Square Yard	Inches	Inches
Over 10 Over 6 and not	3-1/2	4-1/2
exceeding 10 Not exceeding 6	4-1/2 5-1/2	5-1/2 6-1/2